# Student support update | January to March 2023

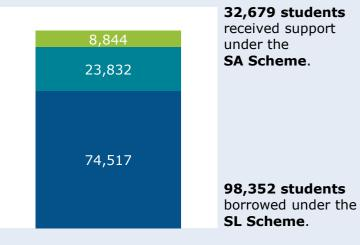
1.2

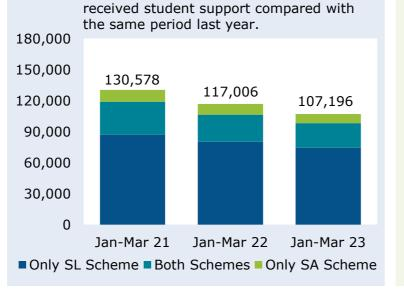
2020 to 2023

### **Snapshot** | January to March 2023

**1.1** Number of students under Student Loan (SL) and Student Allowance (SA) Schemes 2023

107,196 students received student support.

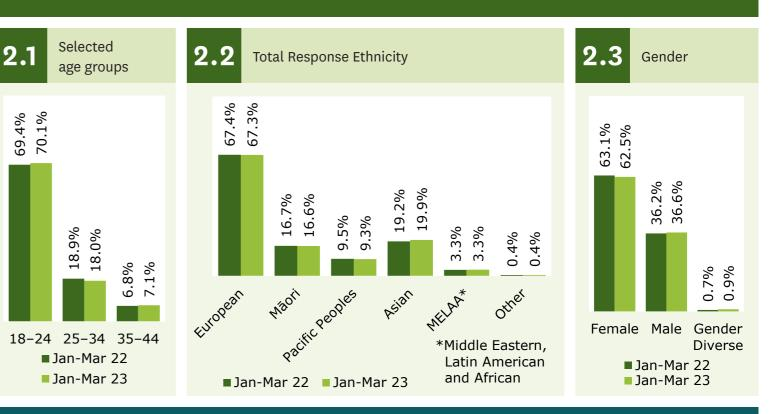




Number of students under SL and SA Schemes

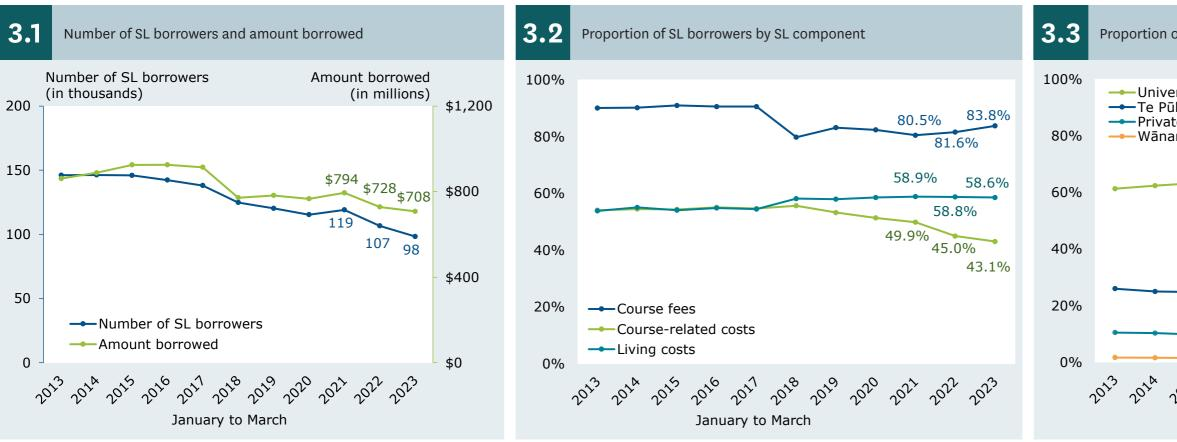
9,810 fewer students (down 8.4 percent)

## 2 Students' profile



Only SL Scheme Both Schemes Only SA Scheme

### **S** Long-term trends – Student Loan | January to March 2013–2023



Page 1 of 3

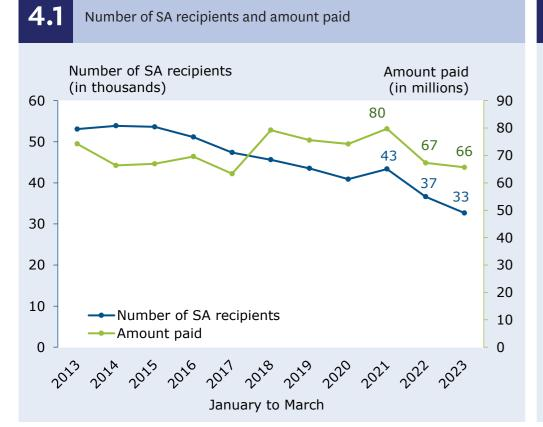


Proportion of SL borrowers by type of education provider

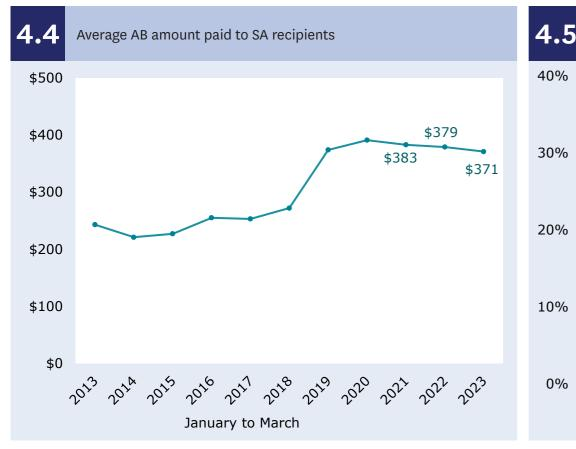
ersity iken te tr inga	ga aining	ı estal	olishm	ent (P	TE)	71.4%	<sup>6</sup> 74.5	75.0%	D
-							,		
			•			19.4%	17.49	% 16.9%	D
						7.5%	6.80	% 6.6%	D
2015			<sub>၇</sub> ၀) to Ma		2020	2021	2022	2023	

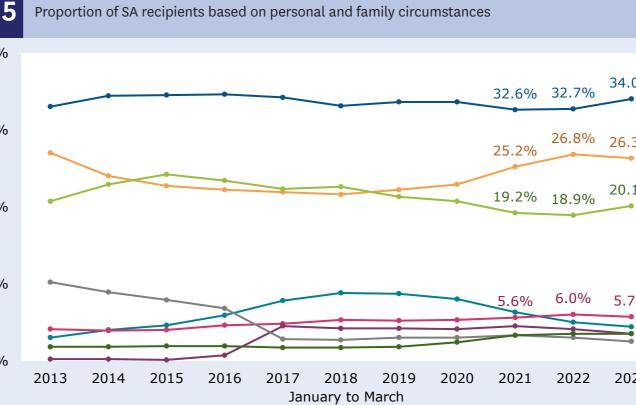
# Student support update | January to March 2023

#### **4** Long-term trends – Student Allowance | January to March 2013–2023



Number of SA recipients by type of allowances received and uptake 4.2 4.3 of Accommodation Benefit (AB) Number of SA recipients \$2,000 Uptake of AB (in thousands) 100 100% 70.9% \$1,500 80 80% 70.4% 70.1% 60 60% \$1,000 40% 40 \$500 20 20% 0% 0 2018 2019 2014 2015 2016 2017 2020 2021 2022 2013 2023 \$0 2014 2013 Uptake of AB AB SA January to March







#### Average SA amount paid to SA recipients



January to March

4.0% -•	<ul> <li>Students with parental-income tested allowance, living away from home</li> <li>Single students living away from home</li> </ul>
5.3%	Students with parental-income tested allowance, living at home
).1%	Single students with a child/children
	Single students living at home
	Students in a relationship, with a child/children
.7%	Students in a relationship, without a child/children
	Independent Circumstances Allowance and Accommodation
023	

# Student support update | January to March 2023

#### Other resources and websites

Detailed reports and downloadable Excel files are available at the Ministry of Social Development website (www.msd.govt.nz/about-msd-and-our-work/ publications-resources/statistics/studylink/index.html).

Inland Revenue's **Student Loan Scheme quarterly reports** on loan repayments are available at the Inland Revenue website (www.ird.govt.nz/about-us/tax-statistics/ student-loan-scheme).

Information on how we report **Total Response Ethnicity** is available at the Ministry of Social Development website (www.msd.govt.nz/about-msd-and-our-work/tools/ how-we-report-ethnicity.html).

Information and eligibility criteria for the government's Fees Free policy are available at the Fees Free government website (<u>www.feesfree.govt.nz</u>).

An **online calculator** and information on **extra support to help students** are available at the StudyLink website (www.studylink.govt.nz/products/rates/calculators/ index.html and www.studylink.govt.nz/starting-study/ whats-available/extra-help.html).

Information on **scholarships and other financial help** is available at the Ministry of Education website (www.education.govt.nz/further-education/ information-for-students/scholarships).

More information to **support tertiary education providers** is available at the Tertiary Education Commission website (www.tec.govt.nz).



MINISTRY OF SOCIAL DEVELOPMENT TE MANATŪ WHAKAHIATO ORA

