Income Support | Monthly Benefits Update | July 2024

Main benefits population percentage

12.1

of the estimated working-age population received a main benefit as at July 2024.

Main benefits recipients (Graph 1)

↑ **4,482** increase

when comparing July 2024 (385,371) with June 2024 (380,889).

Main benefits

cancels into work (Graph 5)

738 increase

when comparing July 2024 (5,961) with June 2024 (5,223).

Jobseeker Support Work Ready recipients

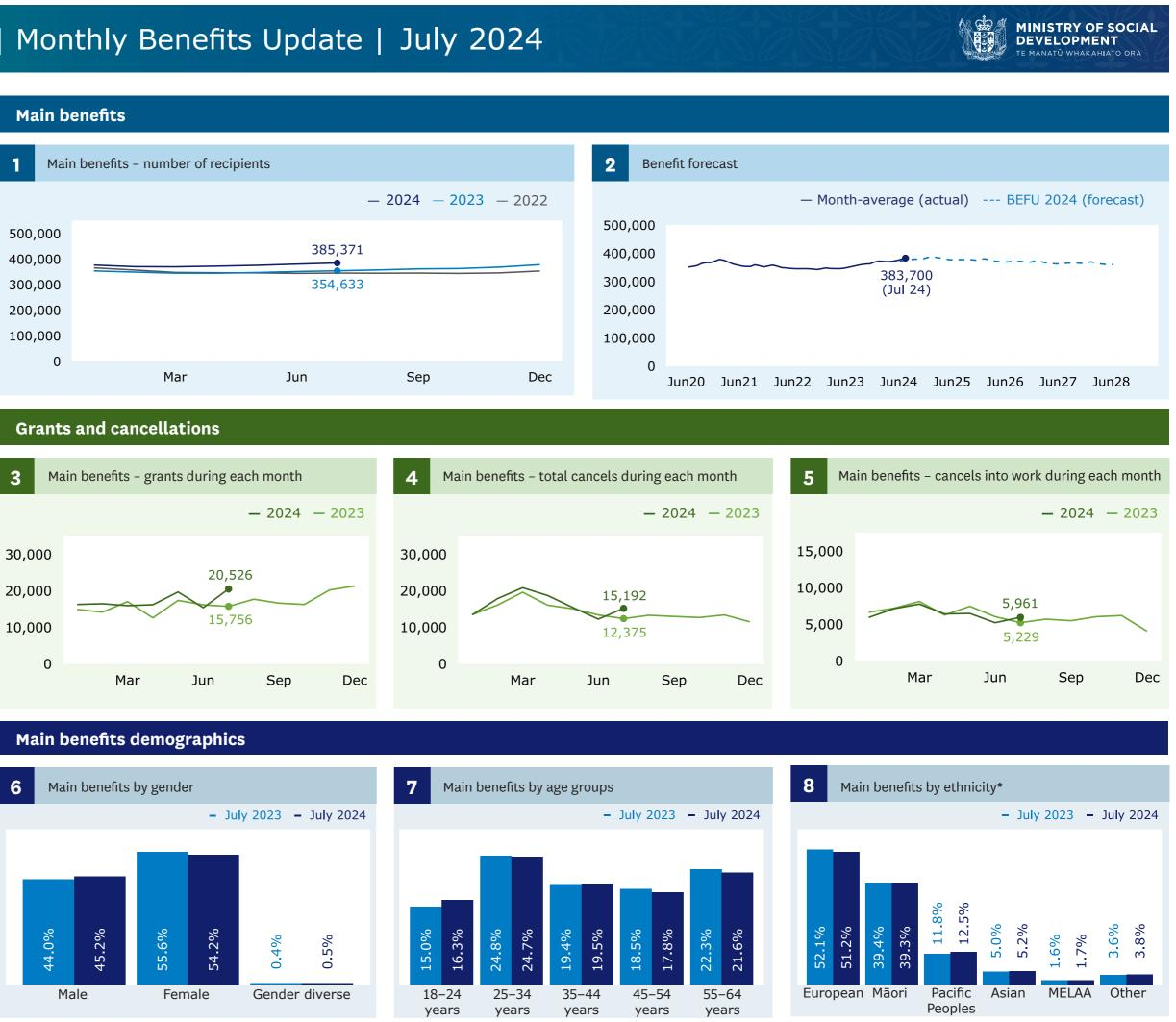
(Graph 10)

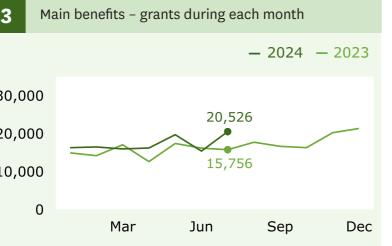
2,508 increase

when comparing July 2024 (116,439) with June 2024 (113,931).

* Ethnicity is reported using 'total response' methodology. MELAA refers to Middle Eastern, Latin American, and African. For more information, please go to: www.msd.govt.nz/about-msd-andour-work/tools/how-we-report-ethnicity.html.

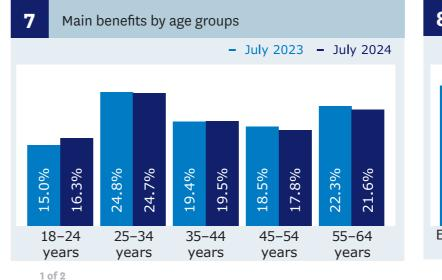
For the full set of data and supporting information, please go to: www.msd.govt.nz/about-msdand-our-work/publications-resources/statistics/ monthly-reporting/







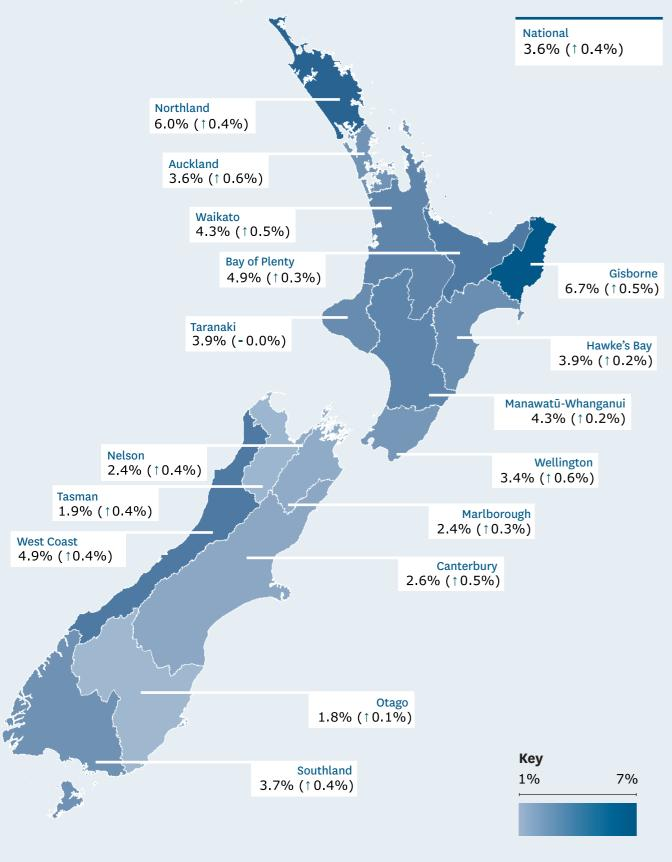




Jobseeker Support

9

Population proportion receiving Jobseeker Support - Work Ready and percentage point change, compared with the previous year, by Regional Council





		01100			
		- 2024	- 2023 -	- 2022	
100,000		83,99	94		20,0
75,000		74,73	22	_	15,0
50,000		/+,/	5		10,0
25,000					5,0
0					
	Mar	Jun	Sep	Dec	

JULE P	arent Support	15
12 Sol	le Parent Support – number of recipients	
	- 2024 - 2023 - 2022	100
100,000	77,508	75
75,000	74,442	50
50,000	, ,,,,,	21
25,000		25
0		
	Mar Jun Sep Dec	
2 of 2		

Hardship assistance

MINISTRY OF SOCIAL DEVELOPMENT

MANATŪ WHAKAHIATO ORA