Income Support | Monthly Benefits Update | May 2023



Main benefits population percentage

11.1%

of the estimated working-age population received a main benefit as at May 2023.

Main benefits recipients (Graph 1)

 \uparrow 2,625 increase

when comparing May 2023 (347,874) with April 2023 (345,249).

Main benefits cancels into work (Graph 5)

↑ **1,194** increase

when comparing May 2023 (7,464) with April 2023 (6,270).

Jobseeker Support - Work Ready recipients (Graph 10)

↑ **1,197**increase

when comparing May 2023 (97,806) with April 2023 (96,609).

* Ethnicity is reported using 'total response' methodology. MELAA refers to Middle Eastern, Latin American, and African. For more information, please go to: www.msd.govt.nz/about-msd-and-our-work/tools/how-we-report-ethnicity.html.

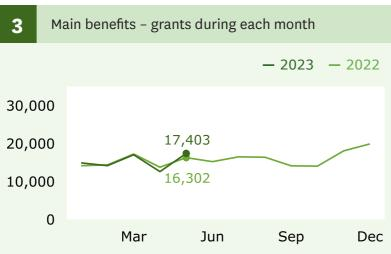
For the full set of data and supporting information, please go to: www.msd.govt.nz/about-msd-and-our-work/publications-resources/statistics/monthly-reporting/

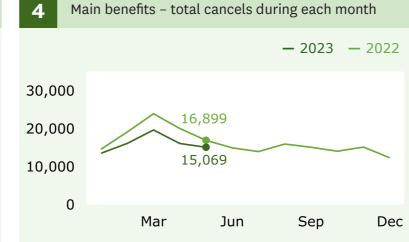
Main benefits

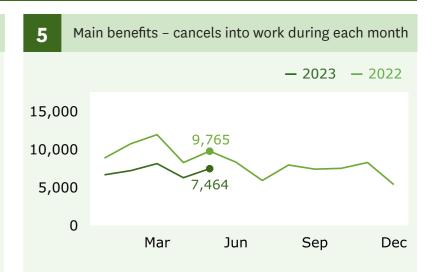




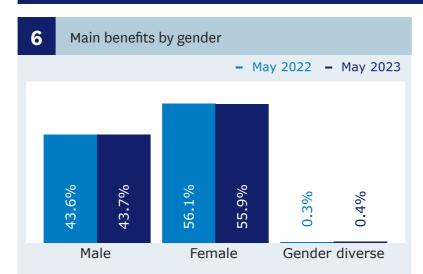
Grants and cancellations

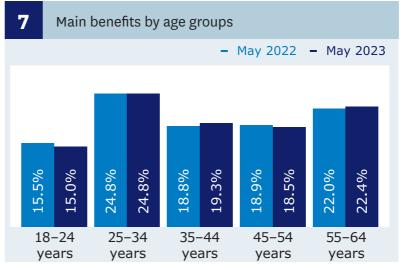


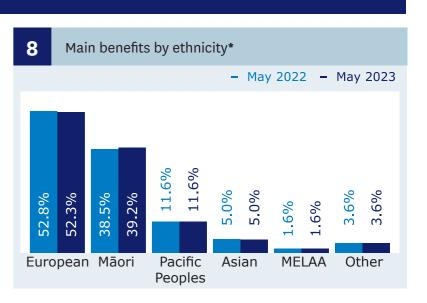




Main benefits demographics



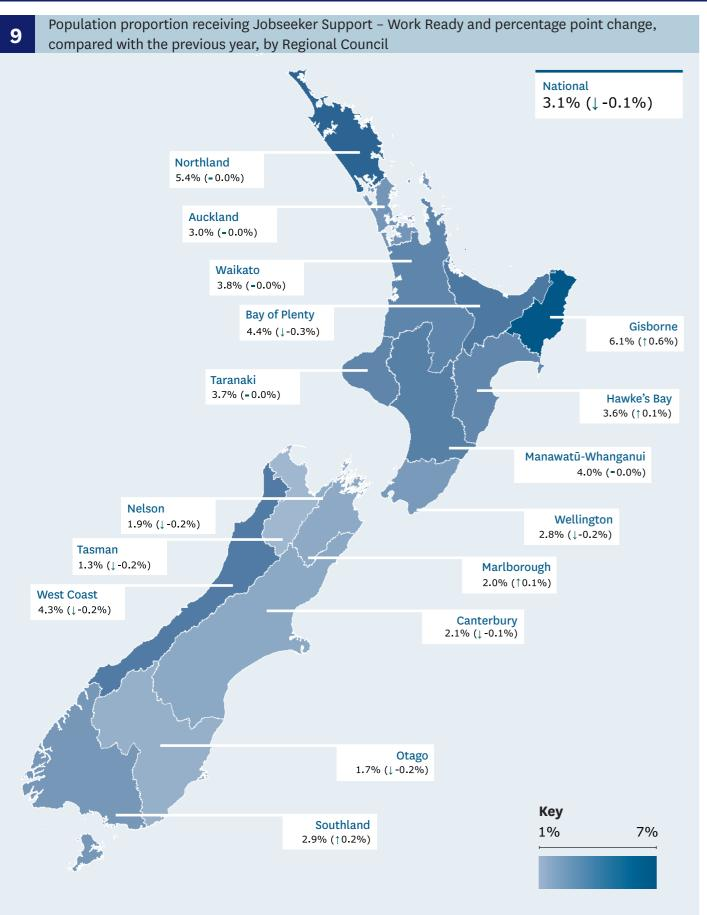


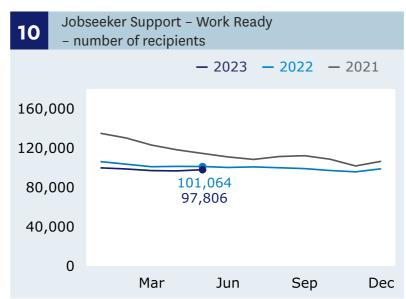


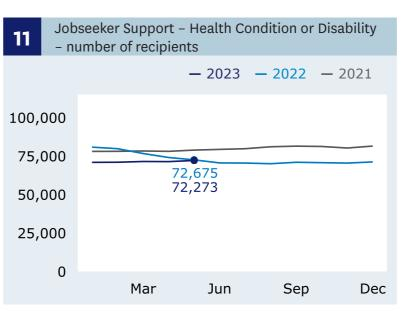
Income Support | Monthly Benefits Update | May 2023



Jobseeker Support







Hardship assistance Food Special Needs Grants

