# **Income Support** | Weekly Benefits Update | Week ending 1 April 2022

#### Main benefits

recipients (Graph 1)

57 decrease 6

when comparing 1 April (348,336) with 25 March (348,993).

Main benefits cancels into work (Graph 5)

507 increase

when comparing 1 April (3,012) with 25 March (2,505).

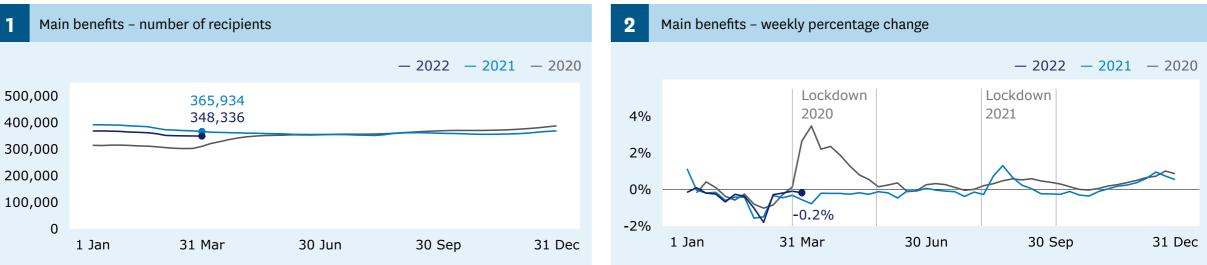
**Jobseeker Support** - Work Ready recipients (Graph 6)

9 decrease

when comparing 1 April (100,851) with 25 March (101,070).

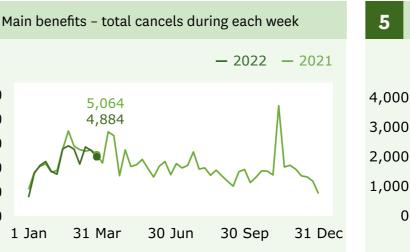
For the full set of data and supporting information please go to: www.msd.govt.nz/about-msdand-our-work/publications-resources/statistics/ weekly-reporting/

#### **Main benefits**



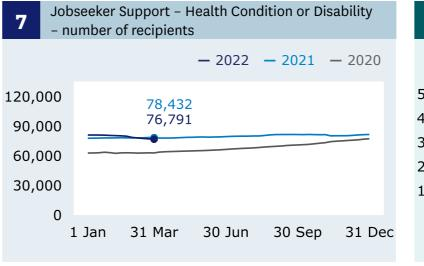
## **Grants and cancellations**





## Jobseeker Support







Main benefits - cancels into work during each week - 2022 - 2021 3,012 2.583 0 31 Mar 30 Jun 1 Jan 30 Sep 31 Dec

# Hardship assistance

8

