## COVID-19 National Lockdown Comparison | Week ending 3 September 2021



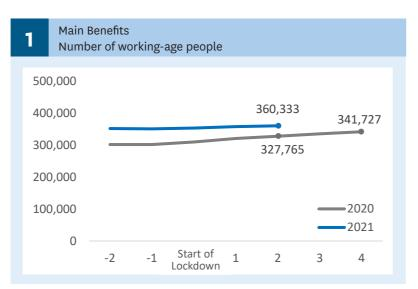
The COVID-19 pandemic has posed a unique set of challenges for government services and the benefit system to address. Changes in Alert Levels during 2020, and more recently in 2021, have had an impact on the country's economy and labour market.

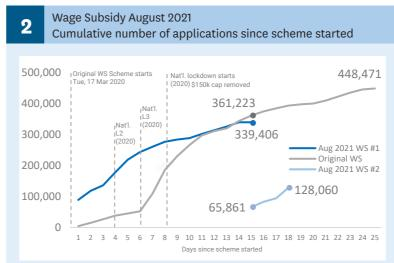
This comparison dashboard shows the number of people that have started receiving a benefit, or have required other types of income support, from the two weeks preceding the August 2021 national lockdown to last week. This is compared to those receiving income support around the March/April 2020 lockdown.

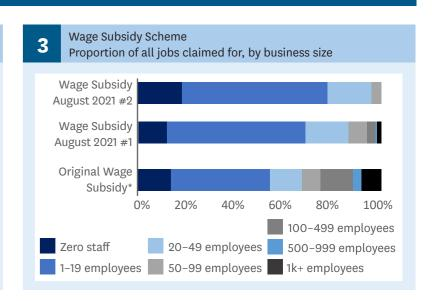
There are contextual differences between these two periods, such as the Alert Level at which each of the Wage Subsidy Schemes started, however some similarities can be drawn when looking at overall trends. All the information shown on this A3 has been put together using data included in our weekly data files. You can find MSD's weekly reporting timeseries here:

www.msd.govt.nz/about-msd-and-ourwork/publications-resources/statistics/ weekly-reporting/

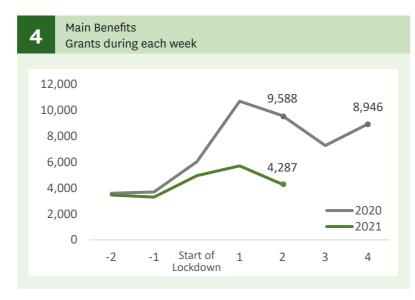
## **Main Benefits and Wage Subsidy Scheme**

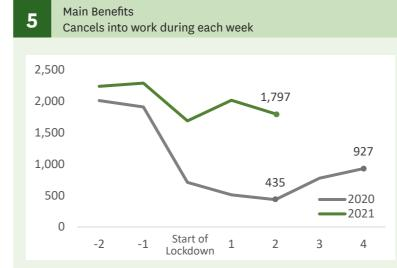




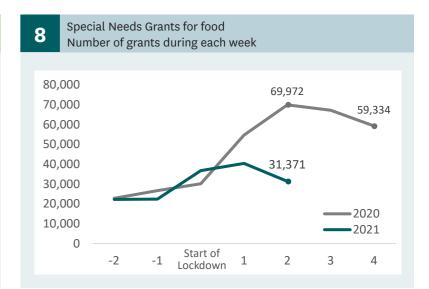


## **Grants and Cancellations**



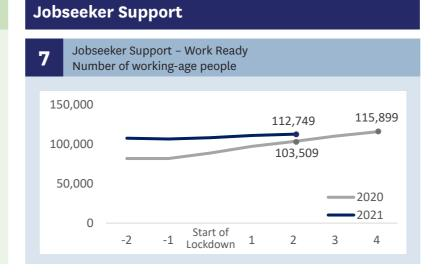


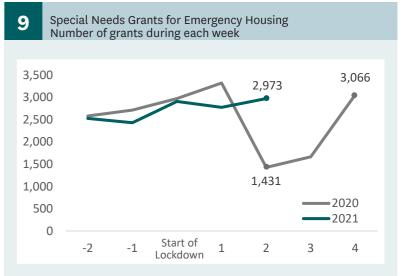
## Hardship Assistance





Main Benefits





For more information go to: www.workandincome.govt.nz/covid-19

that started on 17 March 2020, and the subsequent modification after the addition of other eligibility criteria. It does not include any other parts of the Wage Subsidy Scheme.