# **Income Support Weekly Update**

Week ending 15 October 2021

New Zealand Government



**840** decrease in the number of Jobseeker Support - Work Ready recipients, when comparing 15 October (110,280) with 8 October (111,120).

**345** decrease in the number of youth (18-24 year olds) receiving Jobseeker Support - Work Ready, when comparing 15 October (28,209) with 8 October (28,554).

**423** decrease in the number of people receiving a main benefit, when comparing 15 October (358,080) with 8 October (358,503).

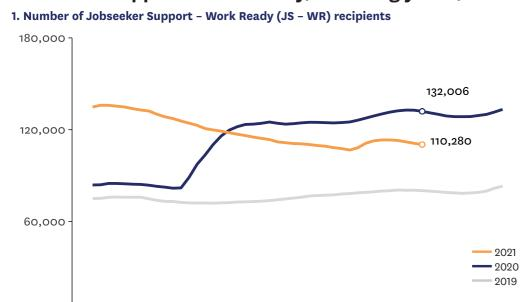
**11.4** percent of the estimated workingage population were on a main benefit as at 15 October.

**6.1** percent were on Jobseeker Support as at 15 October.

2,067 cancels into work for all main benefits in the week ending 15 October, from 1,737 in the week prior.

1,770 cancels into work from Jobseeker Support in the week ending 15 October, from 1,488 in the week prior.

## Jobseeker Support - Work Ready, including youth, and Health Condition and Disability



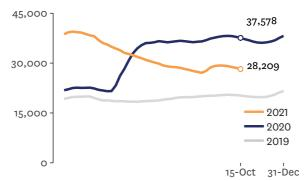
All data contained in this document has been randomly rounded to a base of 3 as part of MSD's confidentiality **policy**. More information on the confidentiality policy can be found here:

https://www.msd.govt.nz/about-msd-and-our-work/tools/how-we-keep-data-private.html

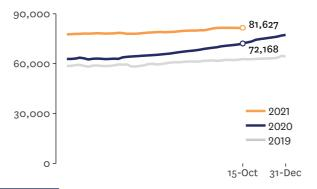
The supporting data file can be found here:

https://www.msd.govt.nz/documents/about-msd-and-our-work/publications-resources/statistics/weeklyreporting/2021/oct/data-file-income-support-and-wage-subsidy-weekly-update-15-october-2021.xlsx

# 2. Number of youth (18-24 year olds) receiving JS - WR



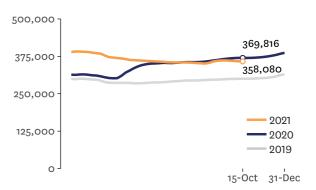
### 3. Number of Jobseeker Support - Health Condition and Disability (JS - HCD) recipients



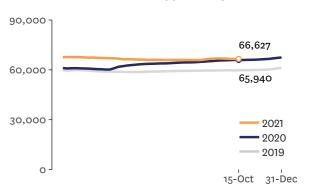
## Main benefits

Unless otherwise stated, all main benefit numbers are ages 18-64, including grants and cancels.

#### 9. Number of main benefit recipients



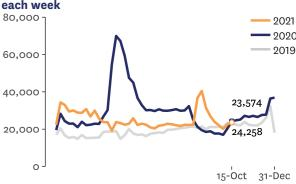
#### 10. Number of Sole Parent Support recipients



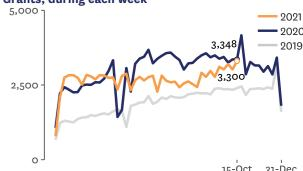
## Hardship assistance

Hardship grants are all ages.

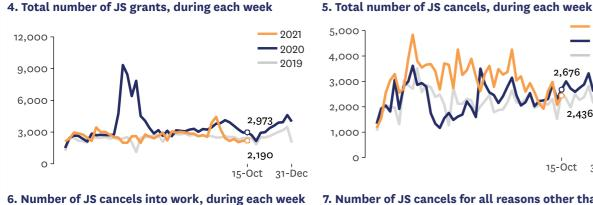
### 12. Number of Special Needs Grants for food, during each week




### 13. Number of Emergency Housing Special Needs Grants, during each week

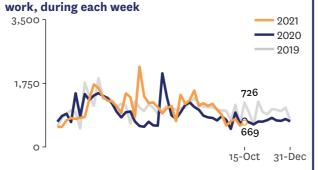


## Grants and cancels for Jobseeker Support (JS)



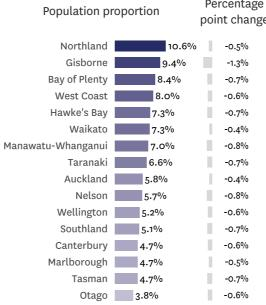




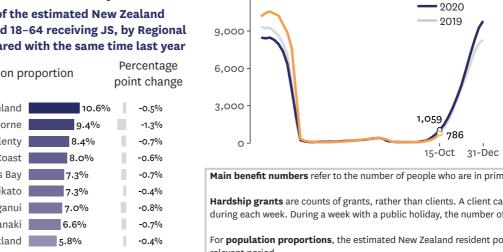


## Regional JS total (WR and HCD)

8. Percentage of the estimated New Zealand population aged 18-64 receiving JS, by Regional Council, compared with the same time last year



#### 11. Number of Jobseeker Support Student Hardship (JSSH) recipients 2021



## 14. Number of Benefit Advances, during each week



Main benefit numbers refer to the number of people who are in primary receipt.

Hardship grants are counts of grants, rather than clients. A client can receive multiple grants. Special Needs Grants are the sum of grants during each week. During a week with a public holiday, the number of hardship grants may decrease, due to fewer contact hours with clients.

For population proportions, the estimated New Zealand resident population is used, as at the most recent June estimate available for the relevant period

Caution should be exercised when comparing data between weekly, monthly, and quarterly data releases. Some data provided by MSD is the exact count as at the end of a week, month, or quarter, while other data is a sum of administrative actions during a period. Data that is summed over a reporting period includes grants and cancels, and hardship grants

All percentages and proportions are calculated after random rounding has been applied