Income Support Weekly Update

Week ending 19 November 2021

663 decrease in the number of Jobseeker Support - Work Ready recipients, when comparing 19 November (102,261) with 12 November (102,924).

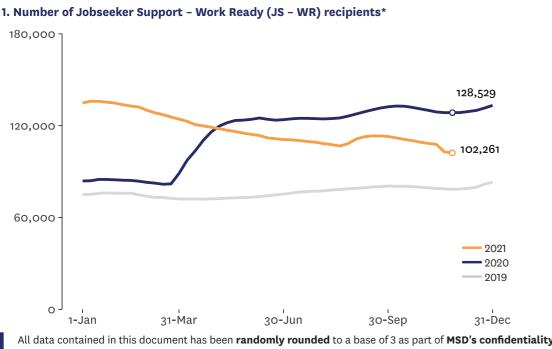
108 decrease in the number of youth (18-24 year olds) receiving Jobseeker Support - Work Ready, when comparing 19 November (26,706) with 12 November (26,814).

612 increase in the number of people receiving a main benefit, when comparing 19 November (355,908) with 12 November (355,296).

11.3 percent of the estimated workingage population were on a main benefit as at 19 November.

5.8 percent were on Jobseeker Support as at 19 November.

Jobseeker Support - Work Ready, including youth, and Health Condition and Disability





The supporting data file can be found here:

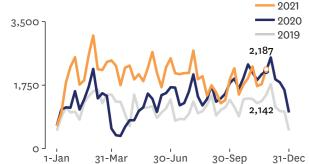
https://www.msd.govt.nz/documents/about-msd-and-our-work/publications-resources/statistics/weeklyreporting/2021/nov/data-file-income-support-and-wage-subsidy-weekly-update-19-november-2021.xlsx

Grants and cancels for Jobseeker Support (JS)

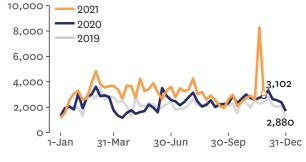
4. Total number of JS grants, during each week



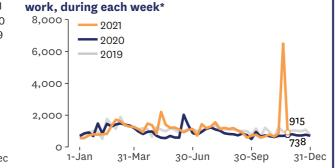
6. Number of JS cancels into work, during each week



5. Total number of JS cancels, during each week*

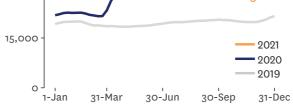


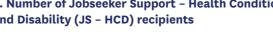


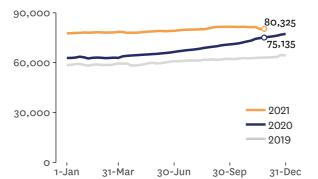




2. Number of youth (18-24 year olds) receiving JS - WR

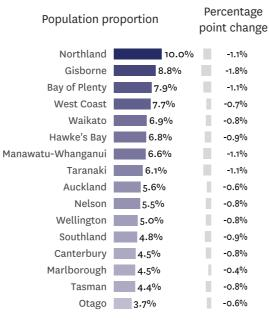


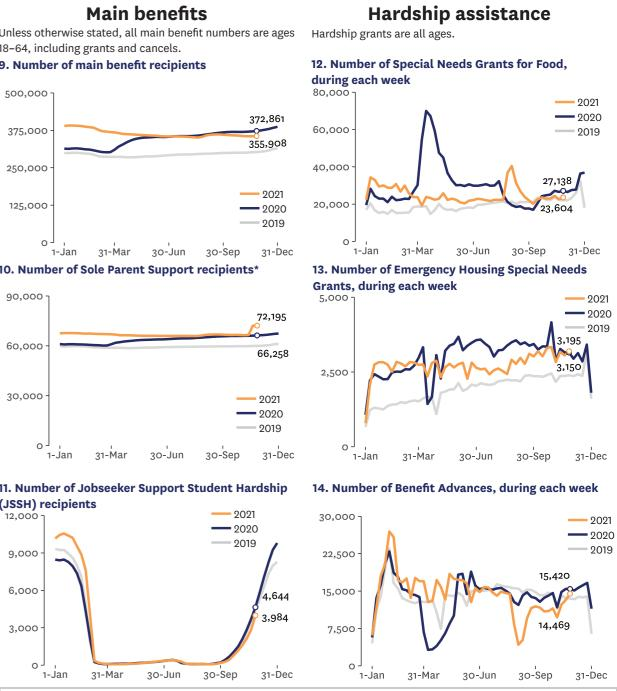




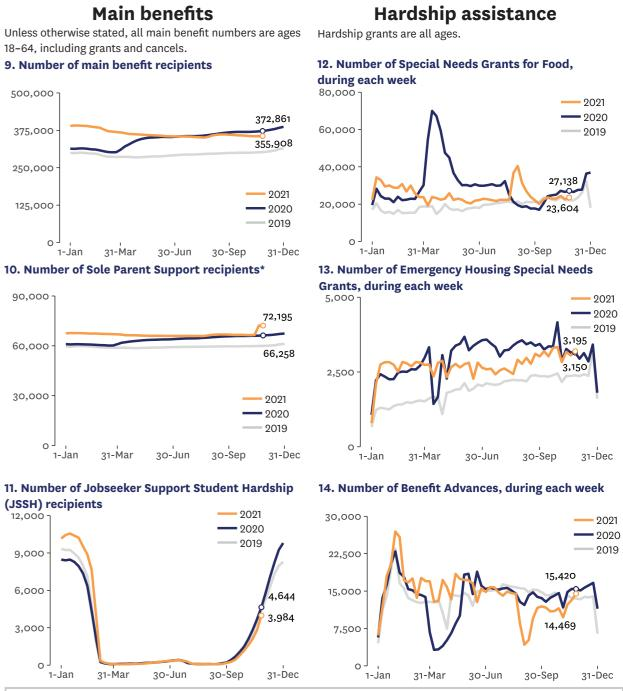
Regional JS total (WR and HCD)

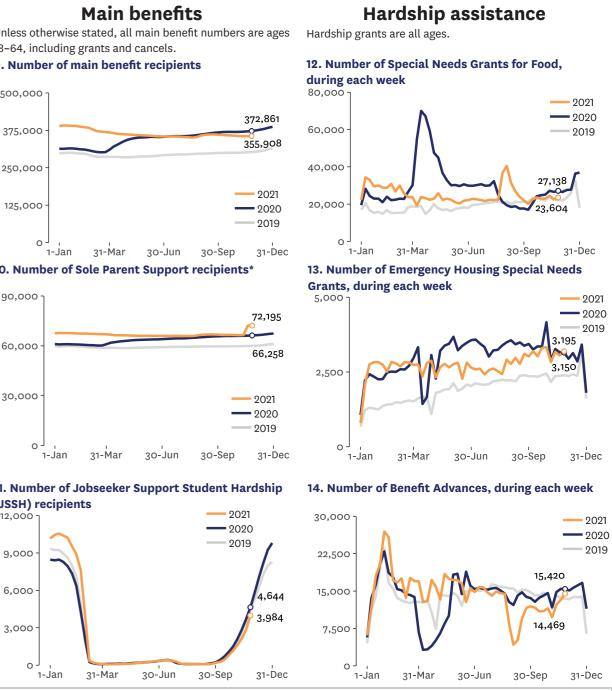
8. Percentage of the estimated New Zealand population aged 18-64 receiving JS, by Regional Council, compared with the same time last year











Main benefit numbers refer to the number of people who are in primary receipt.

Hardship grants are counts of grants, rather than clients. A client can receive multiple grants. Special Needs Grants are the sum of grants during each week. During a week with a public holiday, the number of hardship grants may decrease, due to fewer contact hours with clients.

For population proportions, the estimated New Zealand resident population is used, as at the most recent June estimate available for the relevant period

Caution should be exercised when comparing data between weekly, monthly, and quarterly data releases. Some data provided by MSD is the exact count as at the end of a week, month, or guarter, while other data is a sum of administrative actions during a period. Data that is summed over a reporting period includes grants and cancels, and hardship grants.

All percentages and proportions are calculated after random rounding has been applied.

*The removal of the Subsequent Child Policy came into effect on 8 November 2021, resulting in a one-off transfer of some sole parents from Jobseeker Support to Sole Parent Support in the week ending 12 November.

3. Number of Jobseeker Support - Health Condition

and Disability (JS - HCD) recipients



2,529 cancels into work for all main benefits in the week ending 19 November, from 2,076 in the week prior.

2,187 cancels into work from Jobseeker Support in the week ending 19 November, from 1,779 in the week prior.