Income Support Weekly Update

31-Dec

Week ending 5 March 2021

New Zealand Government

1.701 decrease in the number of Jobseeker Support - Work Ready recipients, when comparing 5 March (128,415) with 26 February (130,116).

900 decrease in the number of youth (18-24 year olds) receiving Jobseeker Support - Work Ready, when comparing 5 March (36,027) with 26 February (36,927).

5.691 decrease in the number of people receiving a main benefit, when comparing 5 March (372,216) with 26 February (377,907).

Southland

31-Dec

Otago

Chatham Islands 3.5%

4.7%

4.0%

1.0%

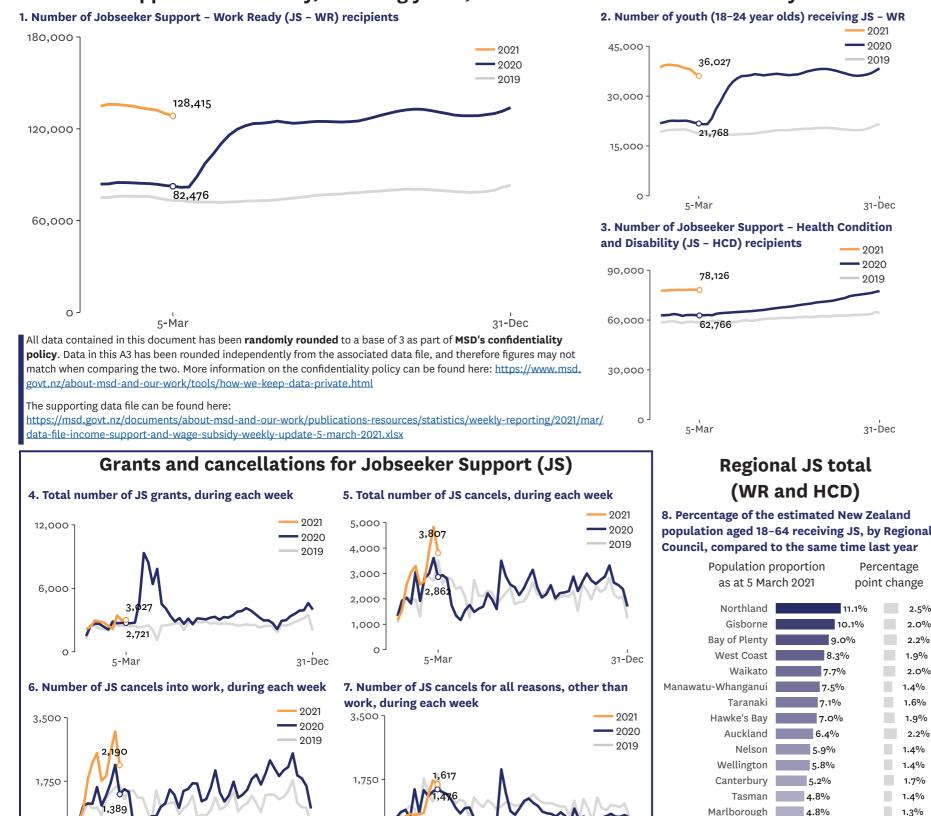
1.1%

2.9%

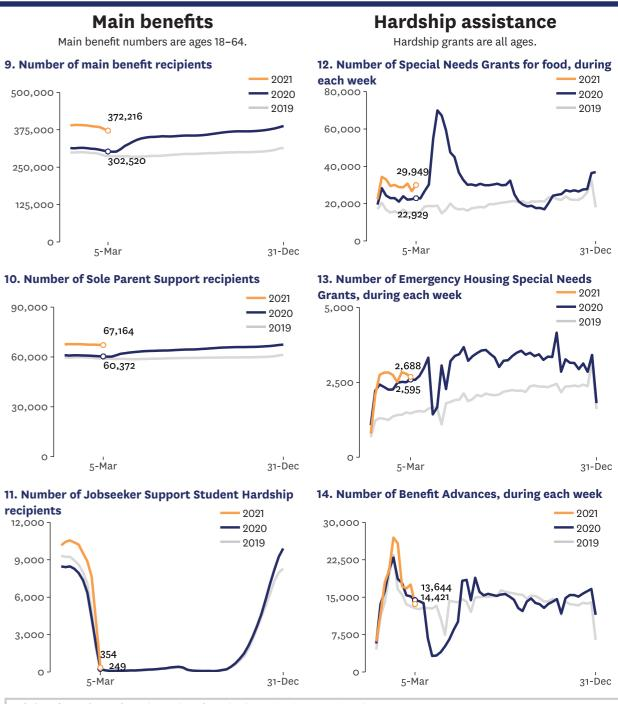
11.9 percent of the estimated workingage population were on a main benefit as at 5 March, 12.0 as at 26 February.

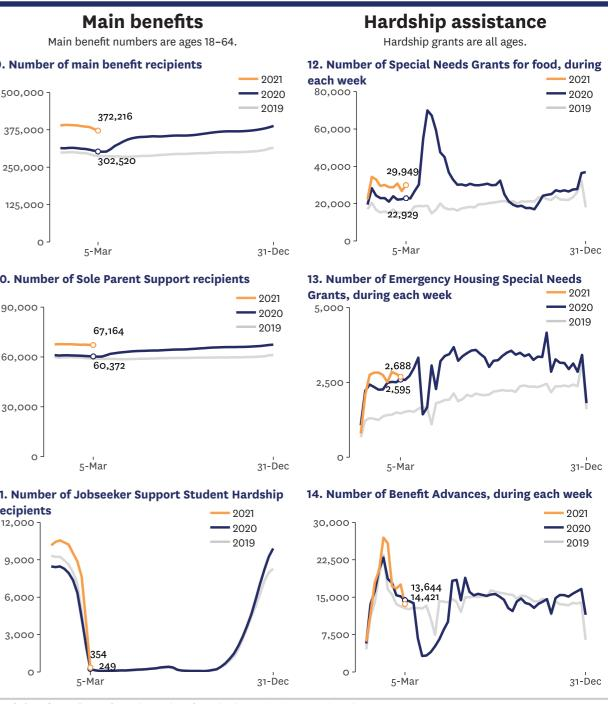
6.6 percent were on Jobseeker Support as at 5 March, same as at 26 February.

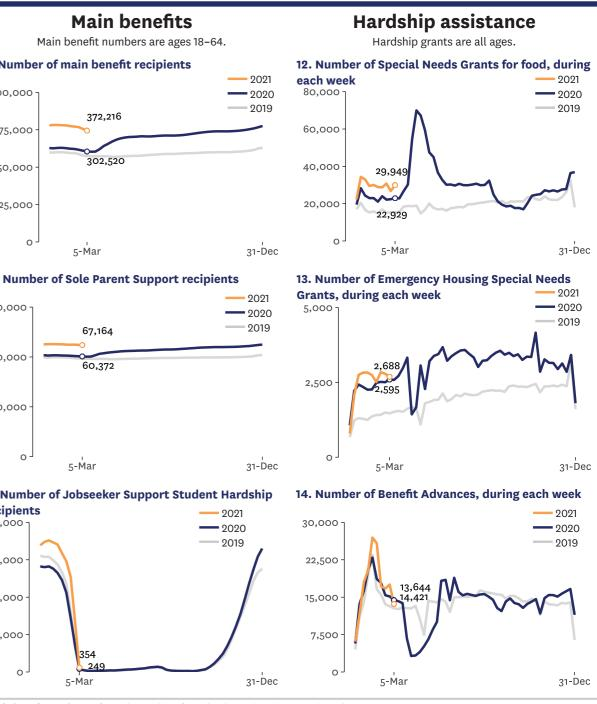
Jobseeker Support - Work Ready, including youth, and Health Condition and Disability



5-Mar







Main benefit numbers refer to the number of people who are in primary receipt only.

Hardship grants are counts of grants, rather than clients. A client can receive multiple grants. Special Needs Grants (SNGs) are the sum of grants during each week. During a week with a public holiday, the number of hardship grants may decrease, due to fewer contact hours with clients.

For population proportions, the estimated New Zealand resident population is used, as at the most recent June estimate available for the relevant period

quarterly data releases.

with the numbers in the supporting data file.



MINISTRY OF SOCIAL DEVELOPMENT TE MANATŪ WHAKAHIATO ORA

2.550 cancels into work for all main benefits in the week ending 5 March, 3,660 in the week prior.

2,190 cancels into work from Jobseeker Support in the week ending 5 March, 3,120 in the week prior.

There may be variations when comparing quarterly and monthly, to weekly data reported by MSD. This is due to the different business rules used, allowing for processing time for payments. Caution should be exercised when comparing data between weekly, monthly, and

All percentages and proportions are calculated after random rounding has been applied. This may result in small variations when compared