Income Support Weekly Update

Week ending 12 March 2021

New Zealand Government



1,143 decrease in the number of Jobseeker Support - Work Ready recipients, when comparing 12 March (127,272) with 5 March (128,415).

429 decrease in the number of youth (18-24 year olds) receiving Jobseeker Support - Work Ready, when comparing 12 March (35,598) with 5 March (36,027).

1,275 decrease in the number of people receiving a main benefit, when comparing 12 March (370,941) with 5 March (372,216).

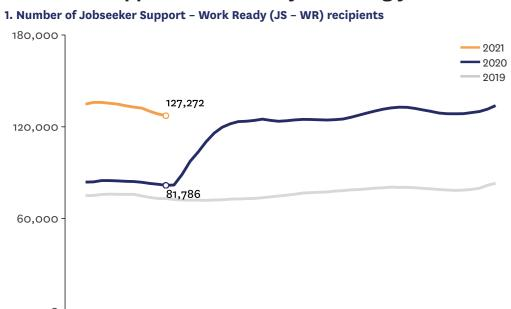
11.8 percent of the estimated workingage population were on a main benefit as at 12 March, 11.9 as at 5 March.

6.5 percent were on Jobseeker Support as at 12 March, 6.6 as at 5 March.

2,514 cancels into work for all main benefits in the week ending 12 March, 2,550 in the week prior.

2,166 cancels into work from Jobseeker Support in the week ending 12 March, 2,190 in the week prior.

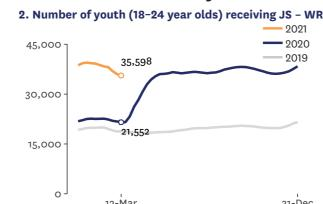
Jobseeker Support - Work Ready, including youth, and Health Condition and Disability

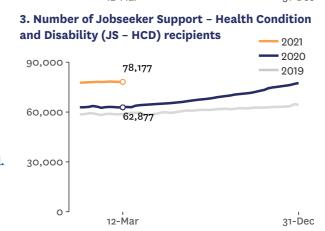


All data contained in this document has been randomly rounded to a base of 3 as part of MSD's confidentiality policy. Data in this A3 has been rounded independently from the associated data file, and therefore figures may not match when comparing the two. More information on the confidentiality policy can be found here: https://www.msd. govt.nz/about-msd-and-our-work/tools/how-we-keep-data-private.html

The supporting data file can be found here:

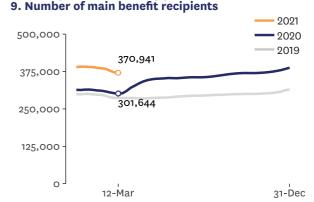
https://www.msd.govt.nz/documents/about-msd-and-our-work/publications-resources/statistics/weekly-reporting/2021/mar/data-file-income-support-and-wage-subsidy-weekly-update-12-march-2021.xlsx





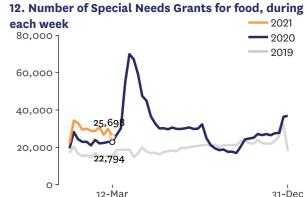
Main benefits

Unless otherwise stated, all main benefit numbers are ages 18-64, including grants and cancels.

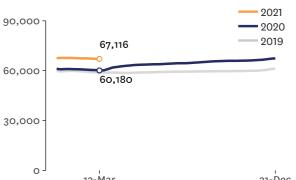


Hardship assistance

Hardship grants are all ages.



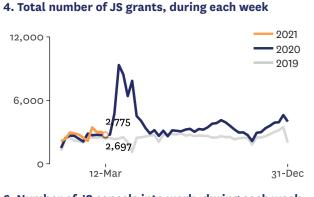






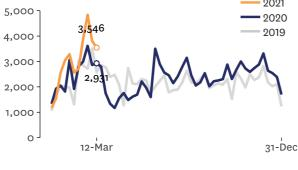


Grants and cancellations for Jobseeker Support (JS)



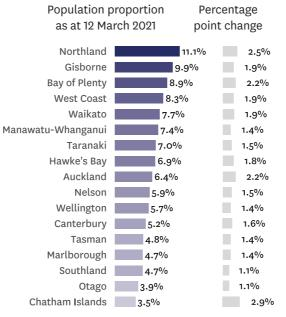
12-Mar

5. Total number of JS cancels, during each week

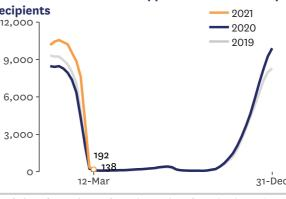


Regional JS total (WR and HCD)

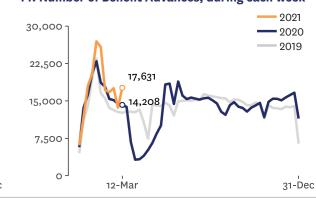
8. Percentage of the estimated New Zealand population aged 18-64 receiving JS, by Regional Council, compared with the same time last year



11. Number of Jobseeker Support Student Hardship recipients



14. Number of Benefit Advances, during each week



Main benefit numbers refer to the number of people who are in primary receipt only.

Hardship grants are counts of grants, rather than clients. A client can receive multiple grants. Special Needs Grants (SNGs) are the sum of grants during each week. During a week with a public holiday, the number of hardship grants may decrease, due to fewer contact hours with

For population proportions, the estimated New Zealand resident population is used, as at the most recent June estimate available for the

There may be variations when comparing quarterly and monthly, to weekly data reported by MSD. This is due to the different business rules used, allowing for processing time for payments. Caution should be exercised when comparing data between weekly, monthly, and quarterly data releases.

All percentages and proportions are calculated after random rounding has been applied. This may result in small variations when compared with the numbers in the supporting data file

