Income Support Weekly Update

Week ending 4 June 2021

New Zealand Government



870 decrease in the number of Jobseeker Support - Work Ready recipients, when comparing 4 June (113,484) with 28 May (114,354).

375 decrease in the number of youth (18-24 year olds) receiving Jobseeker Support - Work Ready, when comparing with 4 June (29,817) 28 May (30,192).

948 decrease in the number of people receiving a main benefit, when comparing 4 June (356,643) with 28 May (357,591).

11.4 percent of the estimated workingage population were on a main benefit as

6.1 percent were on Jobseeker Support

2,376 cancels into work for all main benefits in the week ending 4 June, from 2,952 in the week prior.

2,085 cancels into work from Jobseeker Support in the week ending 4 June, from 2,664 in the week prior.

Hardship grants are all ages.

each week

80,000

40,000

20,000

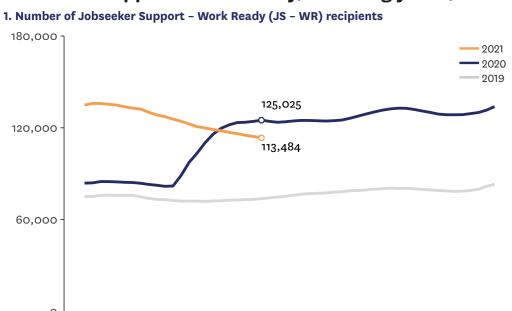
Hardship assistance

12. Number of Special Needs Grants for food, during

13. Number of Emergency Housing Special Needs

2020

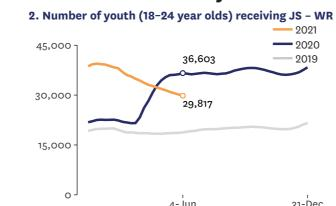
Jobseeker Support - Work Ready, including youth, and Health Condition and Disability

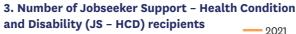


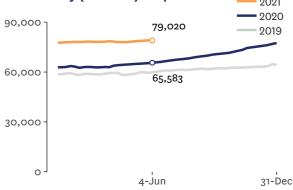
All data contained in this document has been randomly rounded to a base of 3 as part of MSD's confidentiality policy. Data in this A3 has been rounded independently from the associated data file, and therefore figures may not match when comparing the two. More information on the confidentiality policy can be found here: https://www.msd. govt.nz/about-msd-and-our-work/tools/how-we-keep-data-private.html

The supporting data file can be found here:

https://www.msd.govt.nz/documents/about-msd-and-our-work/publications-resources/statistics/weekly-reporting/2021/june/data-file-income-support-and-wage-subsidy-weekly-update-4-june-2021,xlsx

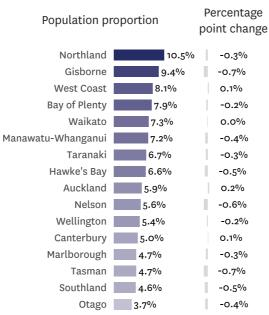






Regional JS total (WR and HCD)

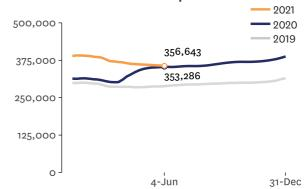
8. Percentage of the estimated New Zealand population aged 18-64 receiving JS, by Regional Council, compared with the same time last year



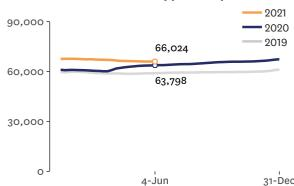
Main benefits

Unless otherwise stated, all main benefit numbers are ages 18-64, including grants and cancels.





10. Number of Sole Parent Support recipients



11. Number of Jobseeker Support Student Hardship

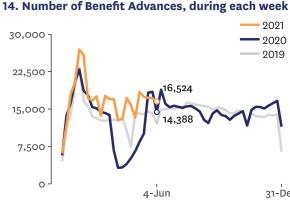
recipients

9,000

6,000

3,000

Grants, during each week



Main benefit numbers refer to the number of people who are in primary receipt only.

4-Jun

2021

____2020

2019

Hardship grants are counts of grants, rather than clients. A client can receive multiple grants. Special Needs Grants (SNGs) are the sum of grants during each week. During a week with a public holiday, the number of hardship grants may decrease, due to fewer contact hours with clients.

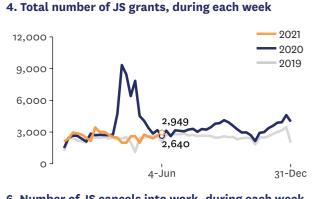
31-Dec

For population proportions, the estimated New Zealand resident population is used, as at the most recent June estimate available for the

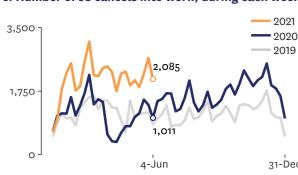
There may be variations when comparing quarterly and monthly, to weekly data reported by MSD. This is due to the different business rules used, allowing for processing time for payments. Caution should be exercised when comparing data between weekly, monthly, and

All percentages and proportions are calculated after random rounding has been applied. This may result in small variations when compared with the numbers in the supporting data file.

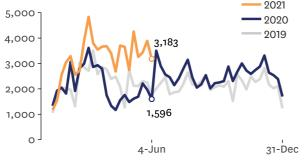
Grants and cancellations for Jobseeker Support (JS)



6. Number of JS cancels into work, during each week



5. Total number of JS cancels, during each week



7. Number of JS cancels for all reasons, other than work, during each week

