Income Support Weekly Update

Week ending 29 January 2021

New Zealand Government



561 decrease in the number of Jobseeker Support - Work Ready recipients, when comparing 29 January (134,840) with 22 January (135,401).

126 decrease in the number of youth (18-24 year olds) receiving Jobseeker Support - Work Ready, when comparing 29 January (39,182) with 22 January (39,308).

635 decrease in the number of people receiving a main benefit, when comparing 29 January (389,602) with 22 January (390,237).

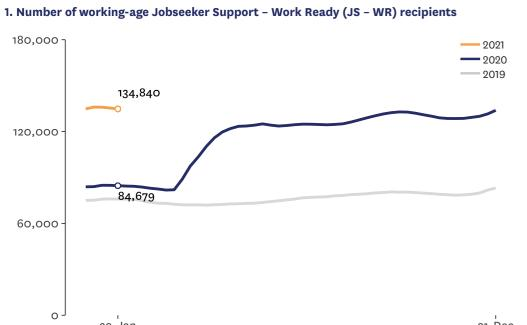
12.4 percent of the estimated New Zealand working-age population received a main benefit as at 29 January.

6.8 percent received Jobseeker Support as at 29 January.

2.519 cancels into work from Jobseeker Support during the week ending 29 January.

15 cancels into work from the COVID-19 Income Relief Payment during the week ending 29 January.

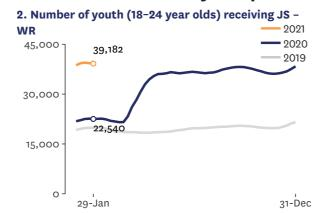
Jobseeker Support, Work Ready, including youth, and Health Condition and Disability recipients

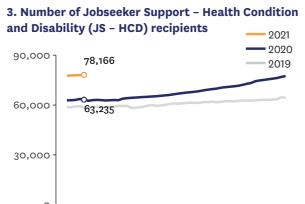




COVID-19 Income Relief Payment information is included in the supporting data file for the Income Support Weekly Update, but has been moved off this A3. The data file can be found here:

https://msd.govt.nz/documents/about-msd-and-our-work/publications-resources/statistics/weekly-reporting/2021/ ian/data-file-income-support-and-wage-subsidy-weekly-update-29-ianuary-2021.xlsx



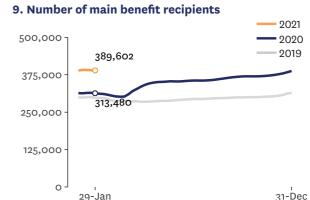


29-Jar

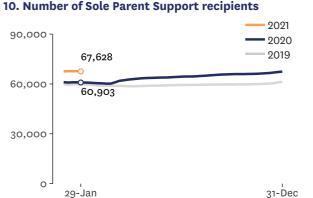
2020

Main benefits

Main benefit numbers are ages 18-64.

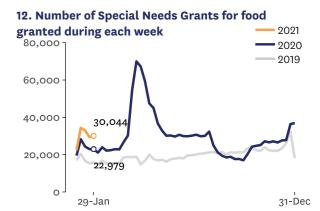




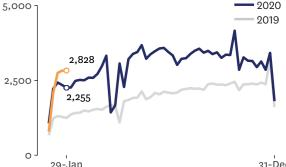


Hardship assistance

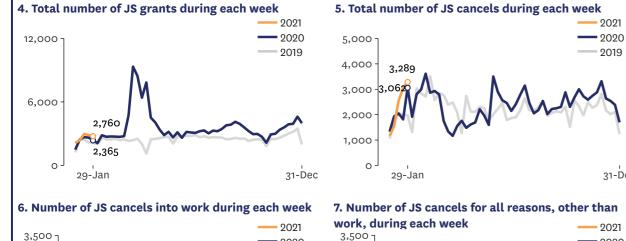
Hardship grants are all ages.







Grants and cancellations for JS total (WR and HCD)



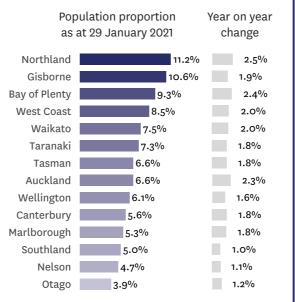
2020

770

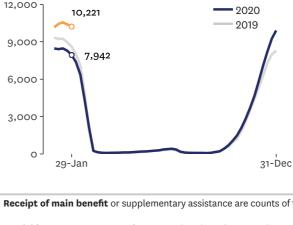
Regional JS total (WR and HCD)

8. Percentage of the estimated New Zealand population aged 18-64 receiving JS, by Regional Council, compared to the same time last year

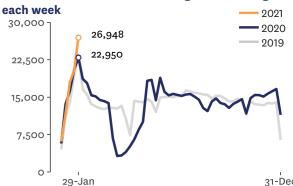
31-Dec



11. Number of Jobseeker Support Student Hardship recipients 2021 ____2020



14. Number of Benefit Advances granted during



Receipt of main benefit or supplementary assistance are counts of the number of people who are in primary receipt only

Hardship grants are counts of grants, rather than clients. A client can receive multiple grants. Special Needs Grants (SNGs) are the sum of grants during each week.

For population proportions, the estimated New Zealand resident population is used, as at the most recent June estimate available for the

During a week with a public holiday, the number of hardship grants may decrease, due to fewer contact hours with clients.

There may be variations when comparing quarterly and monthly, to weekly data reported by MSD. This is due to the different business rules used, allowing for processing time for payments. Caution should be exercised when comparing data between weekly, monthly, and quarterly data releases.