# **Income Support Weekly Update**

Week ending 5 February 2021

New Zealand Government



1,098 decrease in the number of Jobseeker Support - Work Ready recipients, when comparing 5 February (133,743) with 29 January (134,841).

435 decrease in the number of youth (18-24 year olds) receiving Jobseeker Support - Work Ready, when comparing 5 February (38,748) with 29 January (39,183).

2.364 decrease in the number of people receiving a main benefit, when comparing 5 February (387,240) with 29 January (389,604).

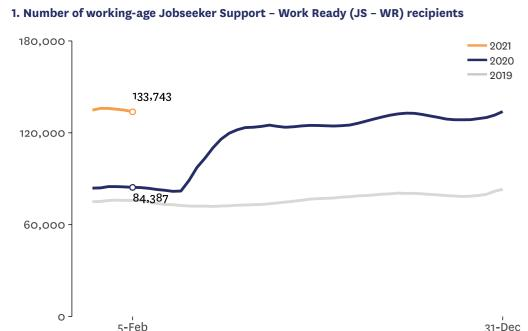
**12.3** percent of the estimated New Zealand working-age population received a main benefit as at 5 February.

**6.7** percent received Jobseeker Support as at 5 February.

1,764 cancels into work from Jobseeker **Support** during the week ending 5 February.

**54** cancels into work from the COVID-19 **Income Relief Payment** during the week ending 5 February.

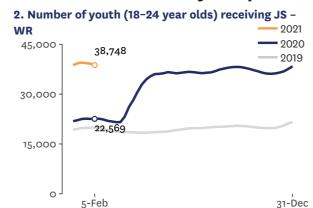
## Jobseeker Support, Work Ready, including youth, and Health Condition and Disability recipients



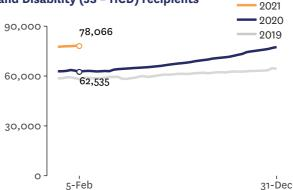


The supporting data file can be found here:

https://msd.govt.nz/documents/about-msd-and-our-work/publications-resources/statistics/weekly-reporting/2021/ feb/data-file-income-support-and-wage-subsidy-weekly-update-5-february-2021.xlsx

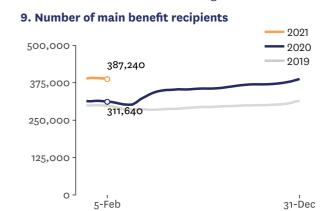




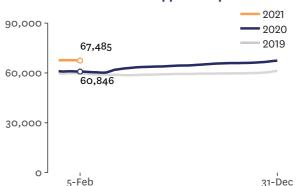


## Main benefits

Main benefit numbers are ages 18-64.

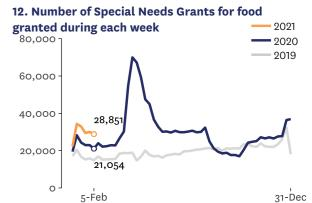


#### 10. Number of Sole Parent Support recipients



## Hardship assistance

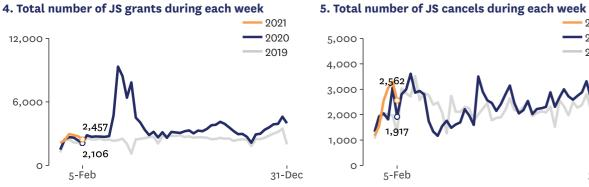
Hardship grants are all ages.

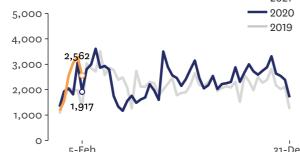






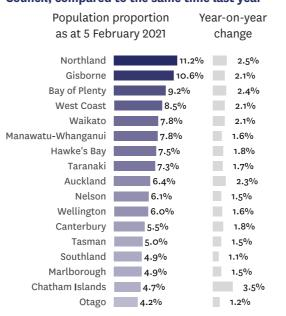
## Grants and cancellations for JS total (WR and HCD)

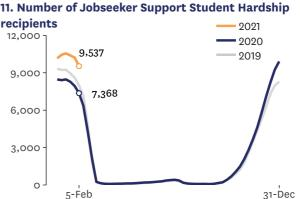


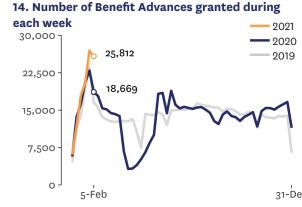


## Regional JS total (WR and HCD)

8. Percentage of the estimated New Zealand population aged 18-64 receiving JS, by Regional Council, compared to the same time last year







Receipt of main benefit or supplementary assistance are counts of the number of people who are in primary receipt only

Hardship grants are counts of grants, rather than clients. A client can receive multiple grants. Special Needs Grants (SNGs) are the sum of

For population proportions, the estimated New Zealand resident population is used, as at the most recent June estimate available for the

During a week with a public holiday, the number of hardship grants may decrease, due to fewer contact hours with clients.

There may be variations when comparing quarterly and monthly, to weekly data reported by MSD. This is due to the different business rules used, allowing for processing time for payments. Caution should be exercised when comparing data between weekly, monthly, and

All percentages and proportions are calculated after random rounding has been applied, this may result in small variations in the numbers

