Income Support Weekly Update

Week ending 12 February 2021

New Zealand Government



885 decrease in the number of Jobseeker Support - Work Ready recipients, when comparing 12 February (132,858) with 5 February (133,743).

405 decrease in the number of youth (18-24 year olds) receiving Jobseeker Support - Work Ready, when comparing 12 February (38,340) with 5 February (38,745).

people receiving a main

benefit, when comparing 12 February (385,608) with 5 February (387,240).

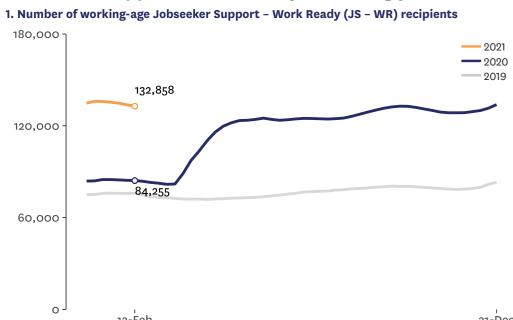
1,632 decrease in the number of 12.3 percent of the estimated New Zealand working-age population received a main benefit as at 12 February.

> **6.7 percent** received Jobseeker Support as at 12 February.

2,196 cancels into work from all main benefits as at 12 February compared with 2,160 as at 5

1,884 cancels into work from Jobseeker Support as at 12 February compared with 1,764 as at 5 February.

Jobseeker Support - Work Ready, including youth, and Health Condition and Disability

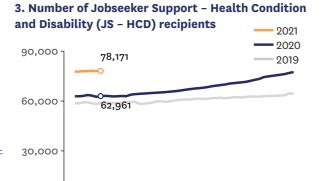


All data contained in this document has been randomly rounded to a base of 3 as part of MSD's confidentiality policy. Data in this A3 has been rounded independently from the associated data file. More information on the confidentiality policy can be found: https://www.msd.govt.nz/about-msd-and-our-work/tools/how-we-keep-data-pri-

The supporting data file can be found here:

https://msd.govt.nz/documents/about-msd-and-our-work/publications-resources/statistics/weekly-reporting/2021/feb/ data-file-income-support-and-wage-subsidy-weekly-update-12-february-2021.xlsx

2. Number of youth (18-24 year olds) receiving JS -WR 2020 45,000 38,340 30,000 15,000



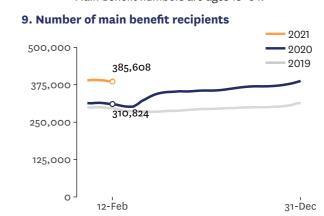
12-Feb

9091

2020

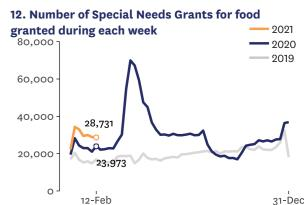
Main benefits

Main benefit numbers are ages 18-64.

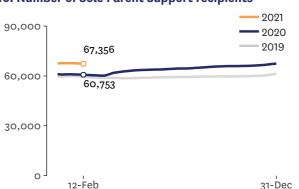


Hardship assistance

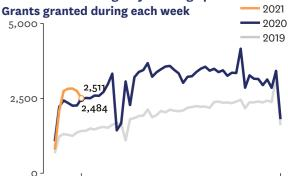
Hardship grants are all ages.



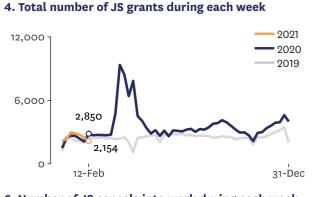




13. Number of Emergency Housing Special Needs



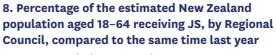
Grants and cancellations for JS total (WR and HCD)



5. Total number of JS cancels during each week



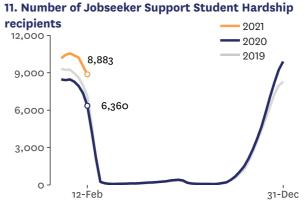
(WR and HCD)

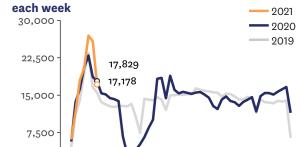


Regional JS total

31-Dec







14. Number of Benefit Advances granted during

Receipt of main benefit counts of the number of people who are in primary receipt only.

Hardship grants are counts of grants, rather than clients. A client can receive multiple grants. Special Needs Grants (SNGs) are the sum of grants during each week. During a week with a public holiday, the number of hardship grants may decrease, due to fewer contact hours with

For population proportions, the estimated New Zealand resident population is used, as at the most recent June estimate available for the

There may be variations when comparing quarterly and monthly, to weekly data reported by MSD. This is due to the different business rules used, allowing for processing time for payments. Caution should be exercised when comparing data between weekly, monthly, and quarterly data releases.

All percentages and proportions are calculated after random rounding has been applied, this may result in small variations in the numbers in the supporting data file.

