Income Support Weekly Update

Week ending 16 April 2021

New Zealand Government



900 decrease in the number of Jobseeker Support - Work Ready recipients, when comparing 16 April (119,862) with 9 April (120,762).

363 decrease in the number of youth (18-24 year olds) receiving Jobseeker Support - Work Ready, when comparing 16 April (32,727) with 9 April (33,090).

768 decrease in the number of people receiving a main benefit, when comparing 16 April (362,286) with 9 April (363,054).

11.5 percent of the estimated workingage population were on a main benefit as at 16 April, 11.6 percent last week.

6.3 percent were on Jobseeker Support as at 16 April, same as last week.

2,559 cancels into work for all main benefits in the week ending 16 April, 1,995 in the week prior.

2,235 cancels into work from Jobseeker Support in the week ending 16 April, 1,749 in the week prior.

each week

80,000

60,000

40.000

2,500

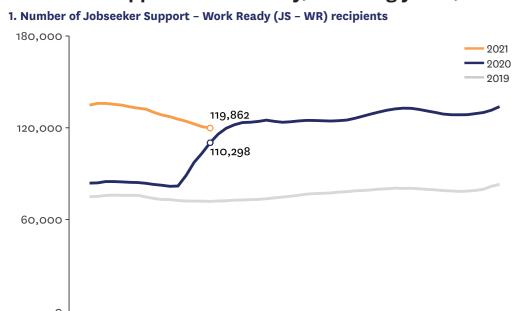
31-Dec

Hardship assistance

Hardship grants are all ages.

12. Number of Special Needs Grants for food, during

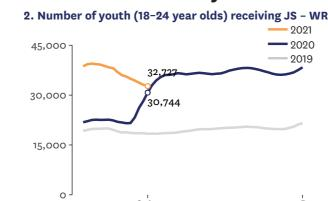
Jobseeker Support - Work Ready, including youth, and Health Condition and Disability



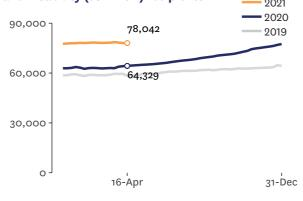
All data contained in this document has been randomly rounded to a base of 3 as part of MSD's confidentiality policy. Data in this A3 has been rounded independently from the associated data file, and therefore figures may not match when comparing the two. More information on the confidentiality policy can be found here: https://www.msd. govt.nz/about-msd-and-our-work/tools/how-we-keep-data-private.html

The supporting data file can be found here:

https://www.msd.govt.nz/documents/about-msd-and-our-work/publications-resources/statistics/weekly-reporting/2021/apr/data-file-income-support-and-wage-subsidy-weekly-update-16-april-2021.xlsx

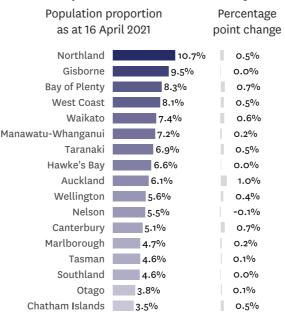






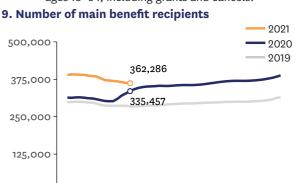
Regional JS total (WR and HCD)

8. Percentage of the estimated New Zealand population aged 18-64 receiving JS, by Regional Council, compared with the same time last year

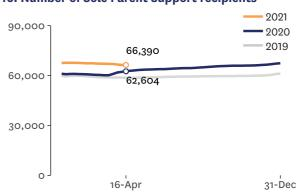


Main benefits

Unless otherwise stated, all main benefit numbers are ages 18-64, including grants and cancels.



10. Number of Sole Parent Support recipients



11. Number of Jobseeker Support Student Hardship

16-Apr

recipients

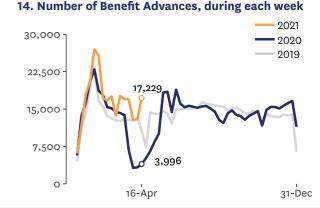
9,000

6,000

3,000

13. Number of Emergency Housing Special Needs

Grants, during each week



Main benefit numbers refer to the number of people who are in primary receipt only.

2021

2019

Hardship grants are counts of grants, rather than clients. A client can receive multiple grants. Special Needs Grants (SNGs) are the sum of grants during each week. During a week with a public holiday, the number of hardship grants may decrease, due to fewer contact hours with

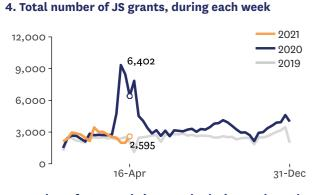
31-Dec

For population proportions, the estimated New Zealand resident population is used, as at the most recent June estimate available for the

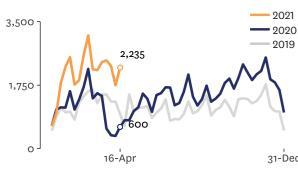
There may be variations when comparing quarterly and monthly, to weekly data reported by MSD. This is due to the different business rules used, allowing for processing time for payments. Caution should be exercised when comparing data between weekly, monthly, and

All percentages and proportions are calculated after random rounding has been applied. This may result in small variations when compared with the numbers in the supporting data file.

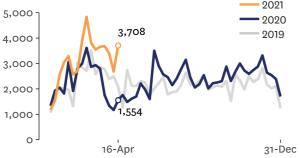
Grants and cancellations for Jobseeker Support (JS)



6. Number of JS cancels into work, during each week



5. Total number of JS cancels, during each week



7. Number of JS cancels for all reasons, other than work, during each week

