# **Income Support** | Monthly Benefits Update | May 2022

#### Main benefits population percentage

11.0

of the estimated working-age population received a main benefit as at May 2022.

Main benefits recipients (Graph 1)

↓ **609** decrease

when comparing May 2022 (346,440) with April 2022 (347,049).

## Main benefits

cancels into work (Graph 5)

1,512 increase

when comparing May 2022 (9,765) with April 2022 (8,253).

## **Jobseeker Support** Work Ready recipients

(Graph 10)

2 decrease R

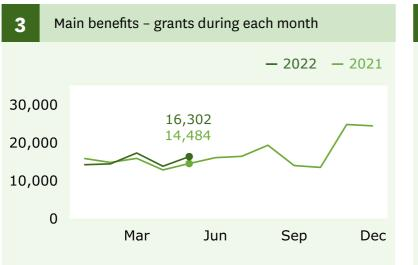
when comparing May 2022 (101,064) with April 2022 (101,196).

\* Ethnicity is reported using 'total response' methodology. Total response ethnicity percentages are calculated by dividing the number of people who identify with each ethnic group by the total number of people who report an ethnicity (this excludes people who have not specified an ethnicity). For more information, please go to: www.msd.govt.nz/about-msd-andour-work/tools/how-we-report-ethnicity.html

For the full set of data and supporting information, please go to: www.msd.govt.nz/about-msdand-our-work/publications-resources/statistics/ monthly-reporting/

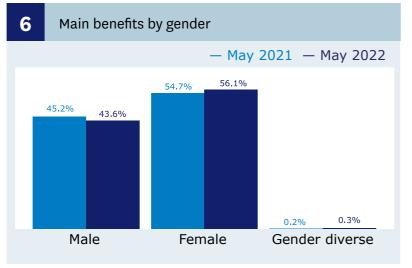


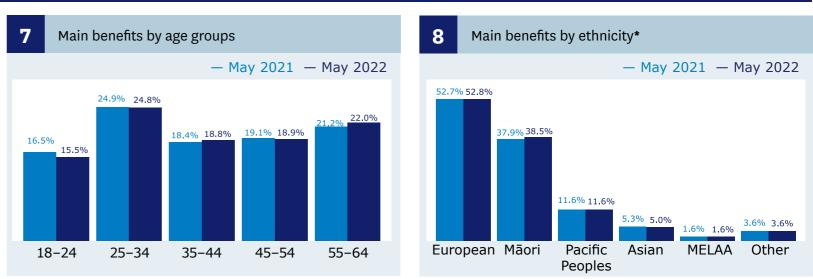
### **Grants and cancellations**





### Main benefits demographics



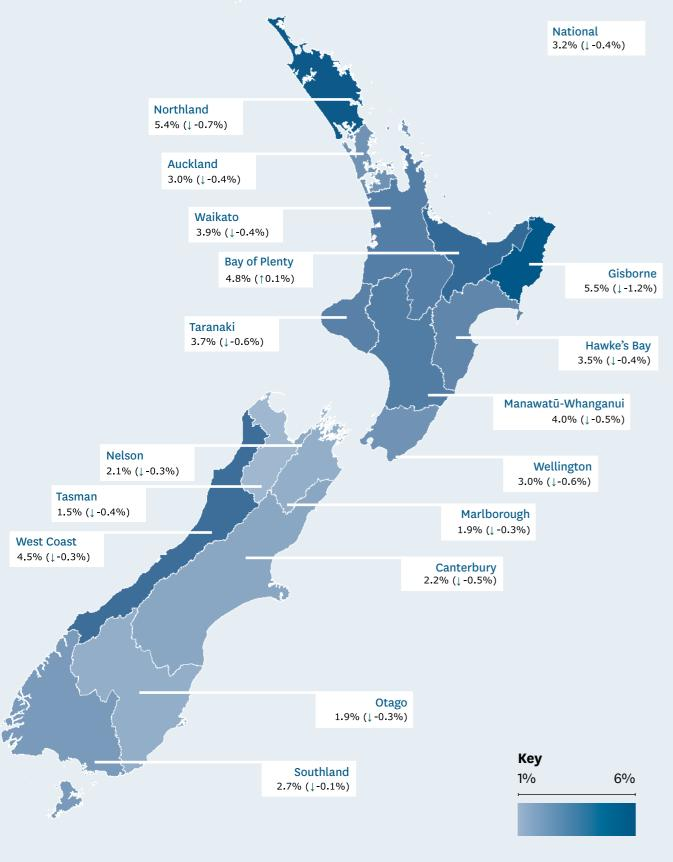


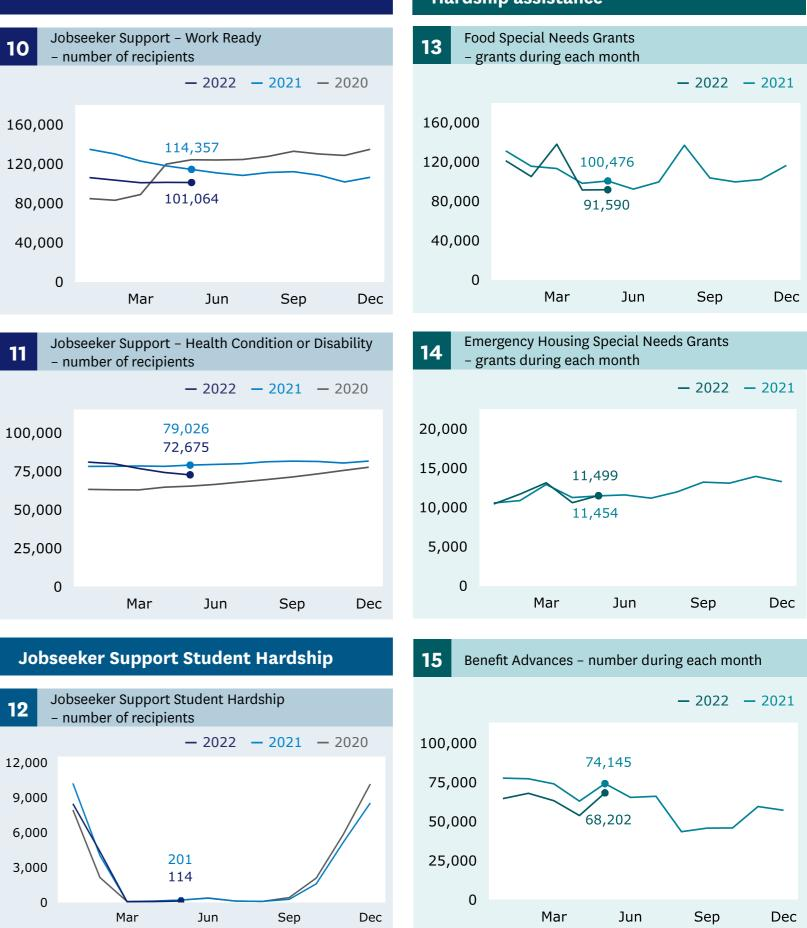
1 of 2

#### **Jobseeker Support**

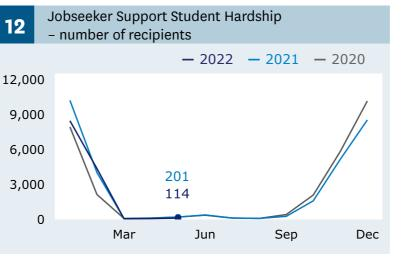
9

Population proportion receiving Jobseeker Support - Work Ready and percentage point change, compared with the previous year, by Regional Council





11		seeker Support – Health Condition or Disability umber of recipients					14
			<del>-</del> 2022	<del>-</del> 2021	<u> </u>		
100,000			79,026 72,675				20,0
75,000							15,0
50,	000						10,0
25,	000						5,0
	0	Mar	Jun	Sep	Dec		
		indi	Juli	Seh	Dec		



2 of 2

# Hardship assistance

MINISTRY OF SOCIAL DEVELOPMENT

MANATŪ WHAKAHJATO ORA