# Income Support | Monthly Benefits Update | March 2022



# Main benefits population percentage

of the estimated working-age population received a main benefit as at March 2022.

## **Main benefits** recipients (Graph 1)

**↓ 9,201** 

when comparing March 2022 (348,336) with February 2022 (357,537).

### **Main benefits** cancels into work (Graph 5)

↑ **1,197** increase

when comparing March 2022 (11,931) with February 2022 (10,734).

# **Jobseeker Support** - Work Ready recipients (Graph 10)

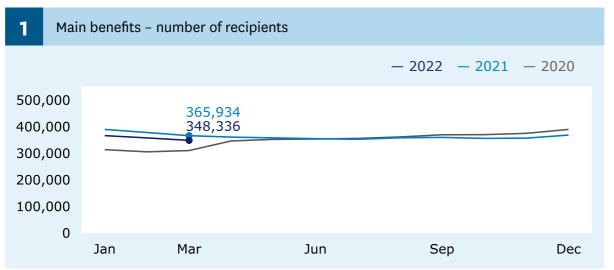
↓ **2,577** decrease

when comparing March 2022 (100,851) with February 2022 (103,428).

\* Ethnicity is reported using 'total response' methodology. For more information please go to: www.msd.govt.nz/about-msd-and-our-work/ tools/how-we-report-ethnicity.html

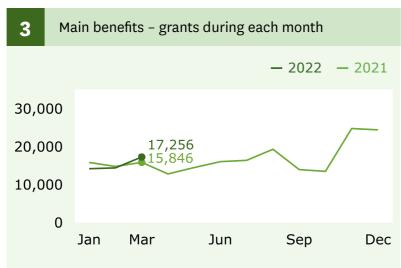
For the full set of data and supporting information please go to: www.msd.govt.nz/about-msdand-our-work/publications-resources/statistics/ monthly-reporting/

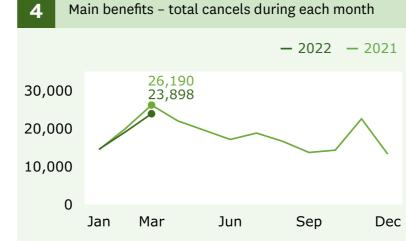
#### **Main benefits**

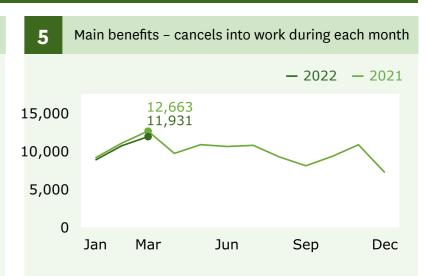




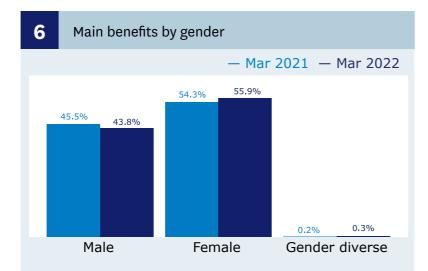
#### **Grants and cancellations**

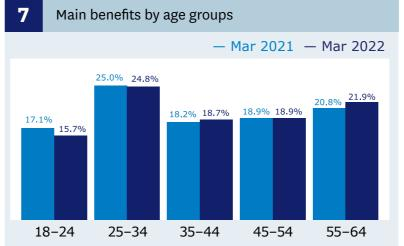


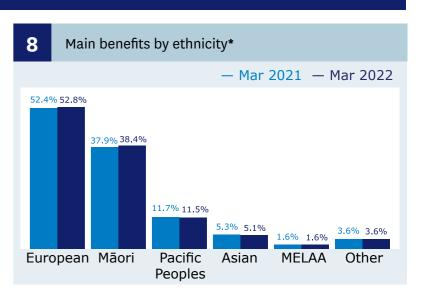




# Main benefits demographics





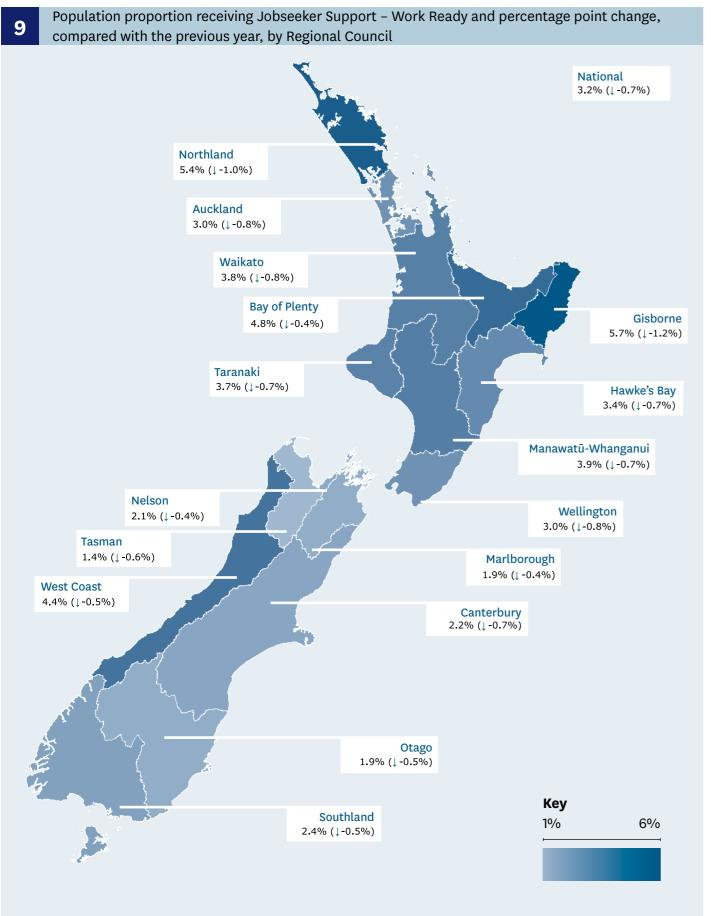


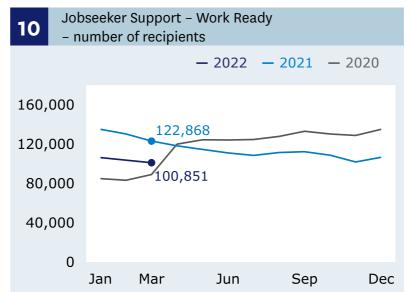
# **Income Support** | Monthly Benefits Update | March 2022

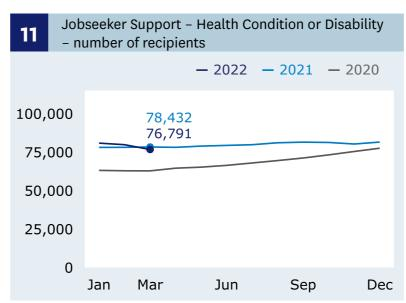


**-** 2022 **-** 2021

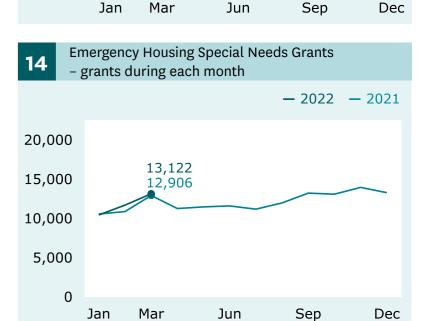
## **Jobseeker Support**







# 160,000



Hardship assistance

120,000

80,000

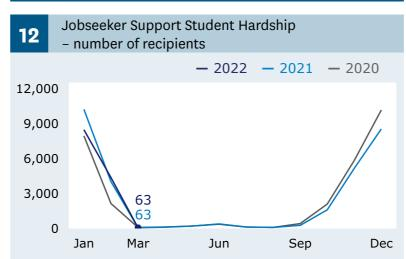
40,000

Food Special Needs Grants

- grants during each month

**137,853** 

113,142



**Jobseeker Support Student Hardship** 

