Income Support | Monthly Benefits Update | January 2022



Main benefits population percentage

11.6%

of the estimated New Zealand working-age population received a main benefit as at January 2022.

Main benefits recipients (Graph 1)

↓ **2,007**decrease

when comparing January 2022 (366,165) with December 2021 (368,172).

Main benefits cancels into work (Graph 5)

↑ **1,632** increase

when comparing January 2022 (8,853) with December 2021 (7,221).

Jobseeker Support - Work Ready recipients

(Graph 10)

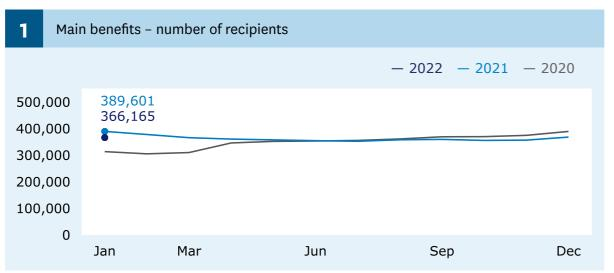
312 decrease

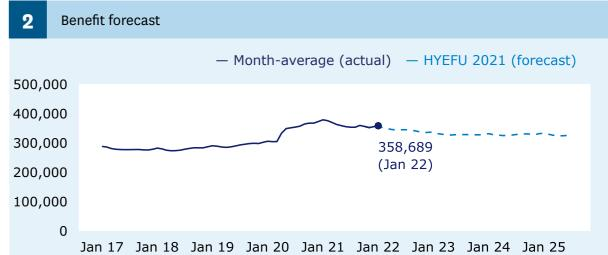
when comparing January 2022 (106,050) with December 2021 (106,362).

* Ethnicity is reported using 'total response' methodology. For more information please go to: www.msd.govt.nz/about-msd-and-our-work/tools/how-we-report-ethnicity.html

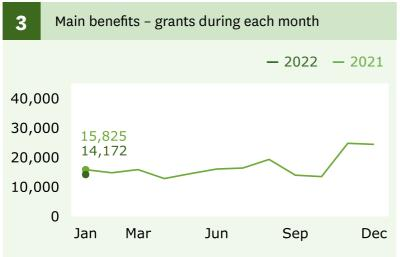
For the full set of data and supporting information please go to: www.msd.govt.nz/about-msd-and-our-work/publications-resources/statistics/monthly-reporting/

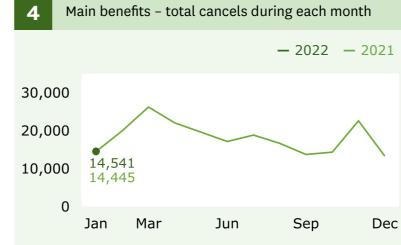
Main benefits

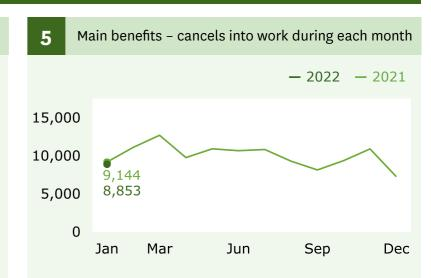




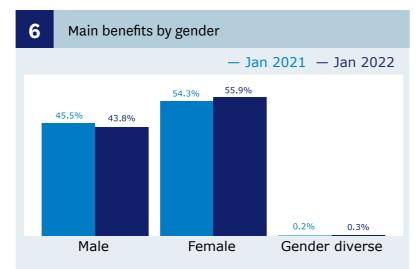
Grants and cancellations

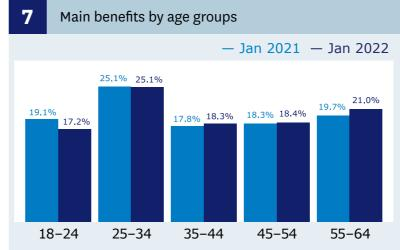


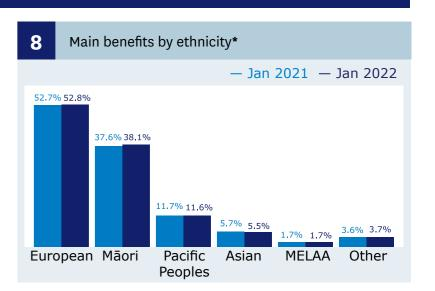




Main benefits demographics







Income Support | Monthly Benefits Update | January 2022

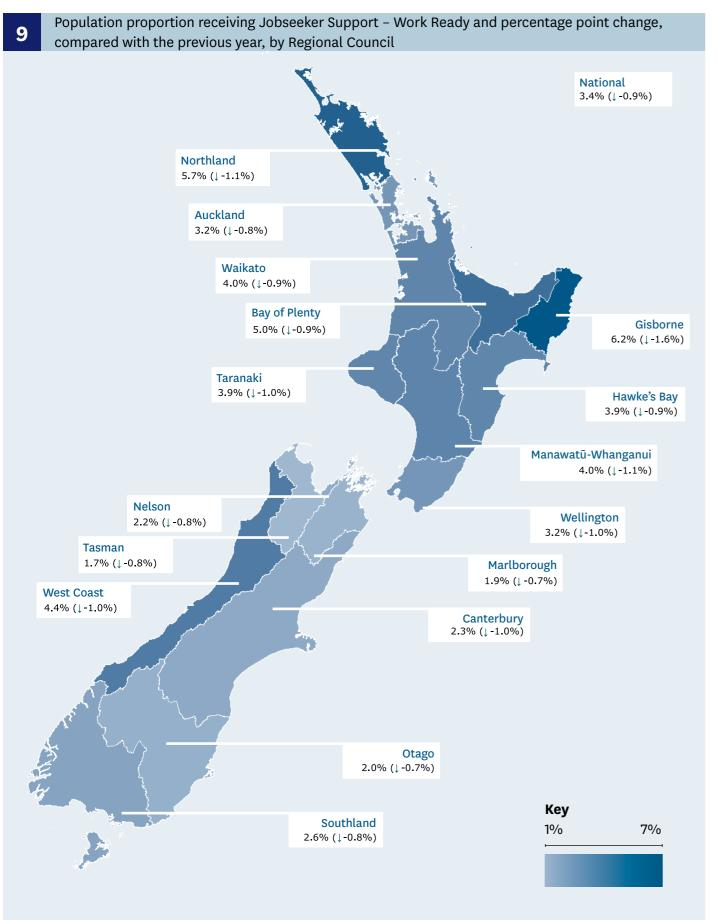


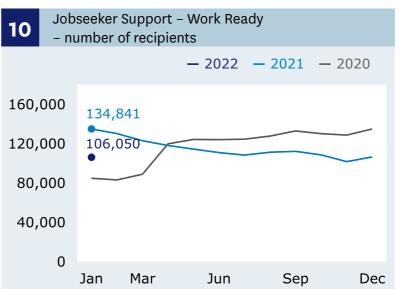
- 2022 **-** 2021

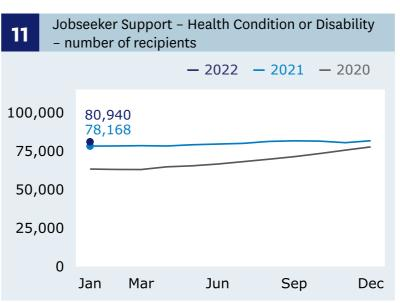
Sep

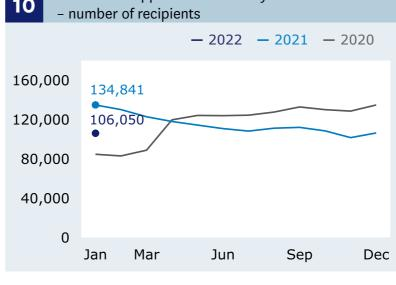
Dec

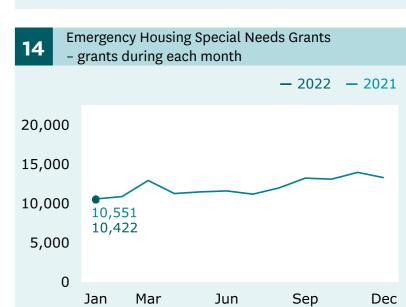
Jobseeker Support











Jun

Hardship assistance

300,000

200,000

100,000

Food Special Needs Grants

- grants during each month

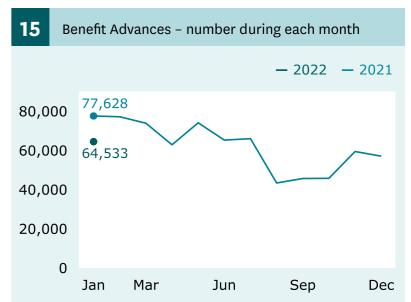
131,091

121,065

Mar

Jan





Sole Parent Support