Income Support | Monthly Benefits Update | August 2022



Main benefits population percentage

11.0%

of the estimated working-age population received a main benefit as at August 2022.

Main benefits recipients (Graph 1)

↓ **588** decrease

when comparing August 2022 (345,156) with July 2022 (345,744).

Main benefits cancels into work (Graph 5)

↑ **2,034** increase

when comparing August 2022 (7,941) with July 2022 (5,907).

Jobseeker Support - Work Ready recipients (Graph 10)

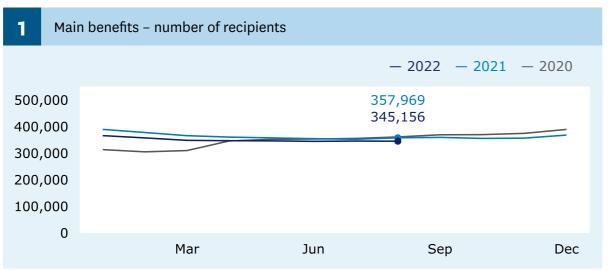
↓ 840 decrease

when comparing August 2022 (99,813) with July 2022 (100,653).

* Ethnicity is reported using 'total response' methodology. MELAA refers to Middle Eastern, Latin American, and African. For more information, please go to: www.msd.govt.nz/about-msd-and-our-work/tools/how-we-report-ethnicity.html.

For the full set of data and supporting information, please go to: www.msd.govt.nz/about-msd-and-our-work/publications-resources/statistics/monthly-reporting/

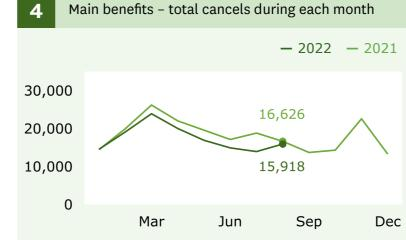
Main benefits





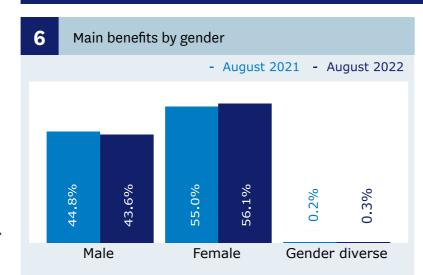
Grants and cancellations

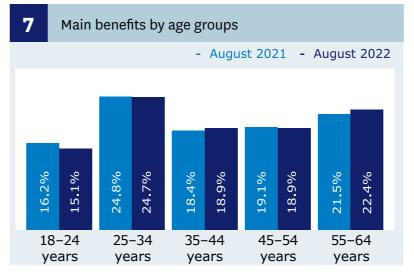


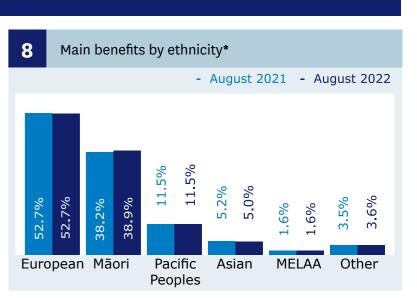




Main benefits demographics



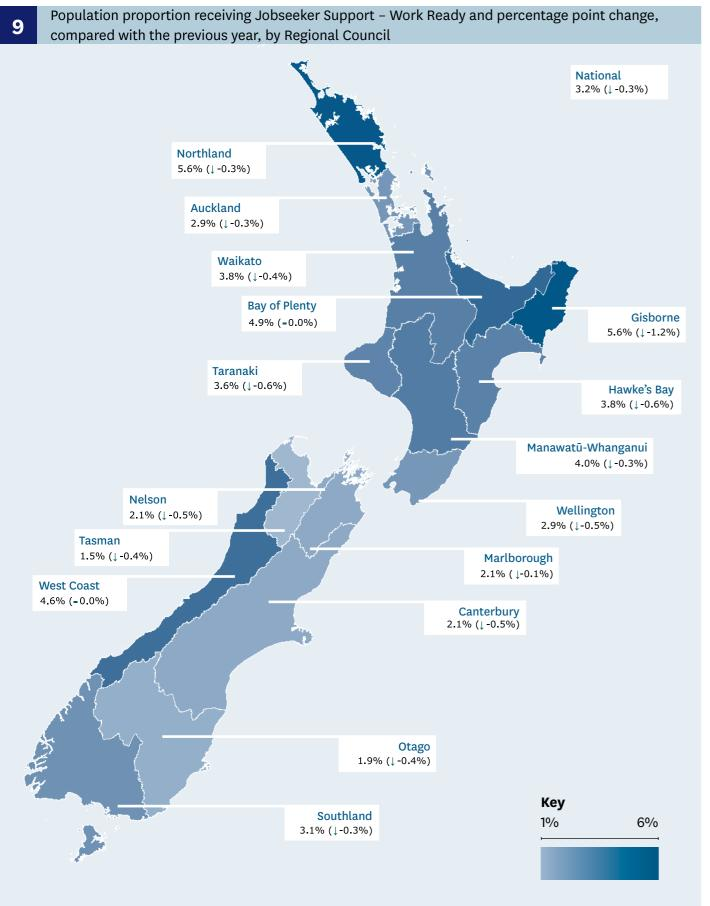




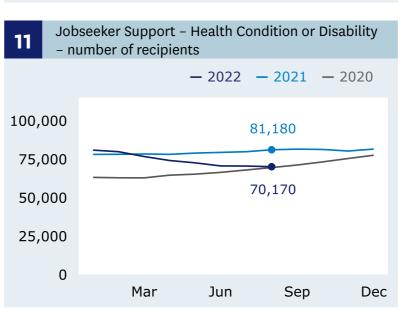
Income Support | Monthly Benefits Update | August 2022



Jobseeker Support







Hardship assistance 160,000

