Monthly Benefits Update - March 2021

New Zealand Government



11,970 decrease

in the number of **main benefit** recipients, when comparing March (365,934) with February 2021 (377,904).

55,938 was the yearly increase (309,996).

7.035 decrease

in the number of Jobseeker Support recipients, when comparing March (201,300) with February 2021 (208,335).

49,554 was the yearly increase (151,746).

11.7 percent

of the estimated New Zealand working-age population received a main benefit as at March 2021.

6.4 percent received Jobseeker Support.

0.0

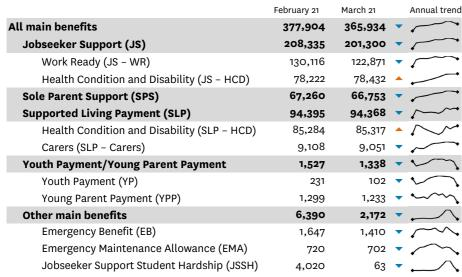
1,584 increase

in the number of main benefit cancellations due to obtaining work, when comparing March (12,663) with February 2021 (11,079).

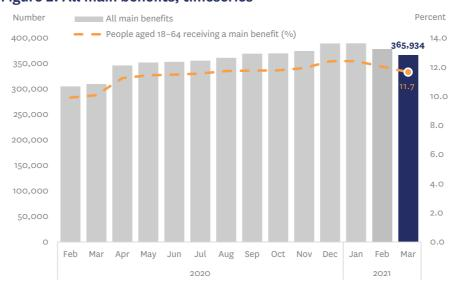
6,015 was the yearly increase (6,648).

Main benefits

Figure 1. Main benefit categories and sub-categories





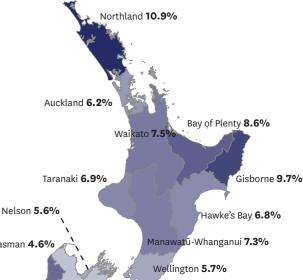


From 12 February 2021, the Ministry of Social Development is applying a range of new ntiality procedures to public data releases. These procedures will continue to protect client nformation, while making more data available. To find out how we have changed the way we work th client information visit: https://www.msd.govt.nz/about-msd-and-our-work/tools/how-we-

D Unless otherwise noted, monthly numbers presented in this document are as at the end of the month and clients reported on are working age (i.e. aged 18-64).

Figure 7. Population proportion of 18-64 year olds receiving Jobseeker Support, by Regional Council

Canterbury 5.1%



Jobseeker Support - Work Ready, by Regional Council and ethnicity

Figure 3. JS - WR by Regional Council (total)

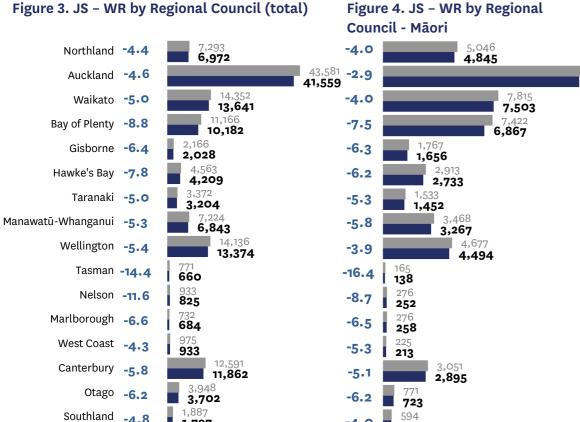


Figure 5. JS - WR by Regional Council

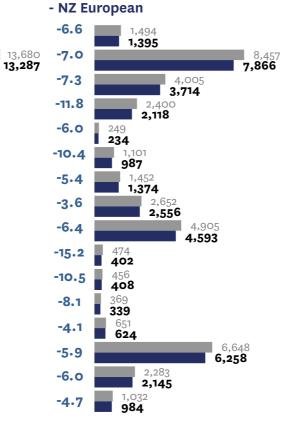


Figure 6. JS - WR by Regional Council - Pacific peoples

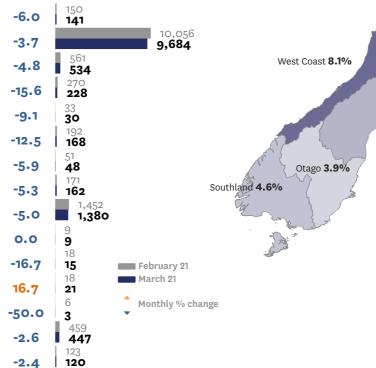
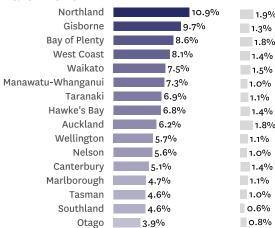


Figure 8. Population proportion, and percentage point change, compared with **March 2020**



Jobseeker Support and Jobseeker Support - Work Ready

Figure 9. Jobseeker Support – Work Ready, by ethnicity

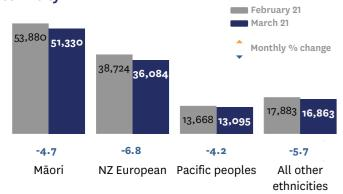


Figure 10. Jobseeker Support, by gender

① From 2 December 2019, a "Gender diverse" option was made available for our clients to choose from. We expect the numbers in this category to increase over time.

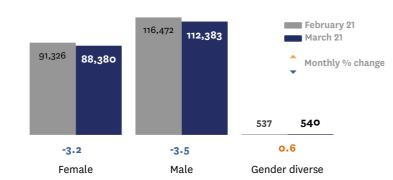
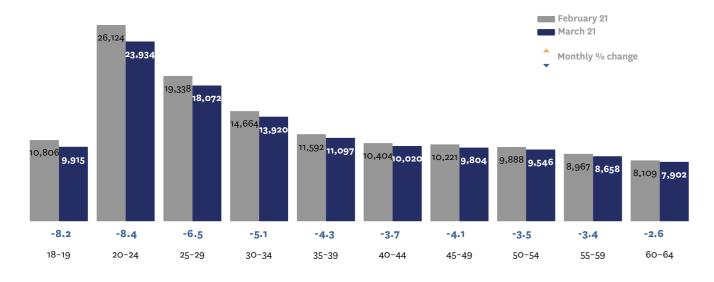
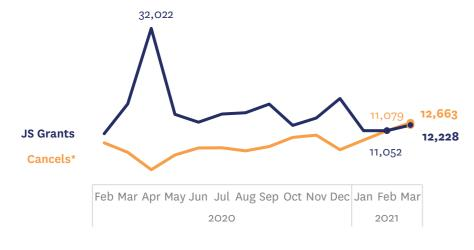


Figure 11. Jobseeker Support - Work Ready, by age groups



Grants and cancellations

Figure 12. Grants for Jobseeker Support, and cancellations due to obtaining work for all main benefits, timeseries



^{*} This includes cancellations of any main benefit due to obtaining work.

Supplementary benefits and hardship assistance

① Supplementary benefits and hardship assistance numbers include all clients, not only working-age clients. Benefit Advances and Special Needs Grants (SNGs) are the sum of grants in the month. The sum of Special Needs Grants also includes Food SNGs.

Figure 13. Supplementary benefits

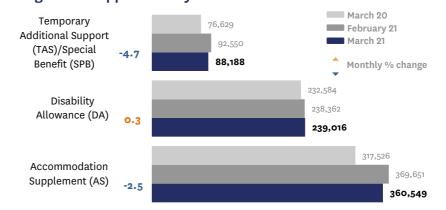


Figure 14. Hardship assistance

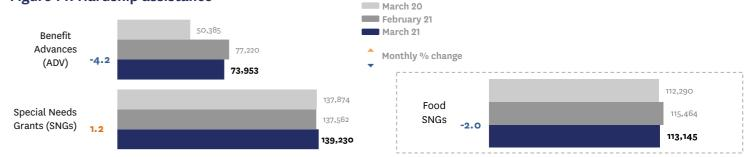


Figure 15. Special Needs Grants granted for food, by Regional Council

