Monthly Benefits Update - July 2021

New Zealand Government

2,346 decrease

in the number of **main benefit** recipients, when comparing July (352,398) with June 2021 (354,744).

2.064 decrease

Figure 4. JS - WR by Regional Council

in the number of Jobseeker Support recipients, when comparing July (188,193) with June 2021 (190,257).

11.2 percent

of the estimated New Zealand working-age population received a main benefit as at July 2021.

3,249 was the yearly decrease (355,647).

4,293 was the yearly decrease (192,486).

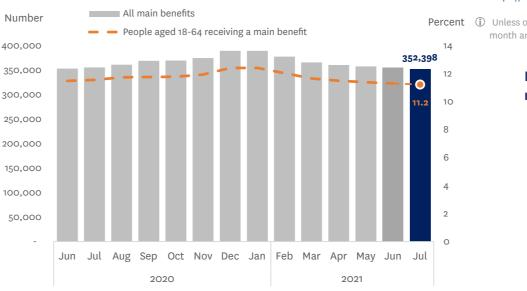
6.0 percent received Jobseeker Support.

Main benefits

Figure 1. Main benefit categories and sub-categories

	June 2021	July 2021	Annual trend	
All main benefits	354,744	352,398	• • • • • • • • • • • • • • • • • • • •	
Jobseeker Support (JS)	190,257	188,193	•	
Work Ready (JS – WR)	110,790	108,273	• • • • •	
Health Condition and Disability (JS – HCD)	79,467	79,920	^	
Sole Parent Support (SPS)	65,967	65,937	•	
Supported Living Payment (SLP)	94,704	94,710	<u> </u>	
Health Condition and Disability (SLP - HCD)	85,596	85,635	<u> </u>	
Carers (SLP – Carers)	9,108	9,078	• ~~~~	
Youth Payment/Young Parent Payment	1,359	1,413	<u>م</u>	
Youth Payment (YP)	144	180	<u> </u>	
Young Parent Payment (YPP)	1,215	1,236	· ~~~·	
Other main benefits	2,460	2,145	• • • • • • • • • • • • • • • • • • • •	
Emergency Benefit (EB)	1,386	1,344		
Emergency Maintenance Allowance (EMA)	687	678	• • • • • •	
Jobseeker Support Student Hardship (JSSH)	387	123	•	

Figure 2. All main benefits, timeseries



Jobseeker Support - Work Ready, by Regional Council and ethnicity

Figure 3. JS - WR by Regional Council (total)

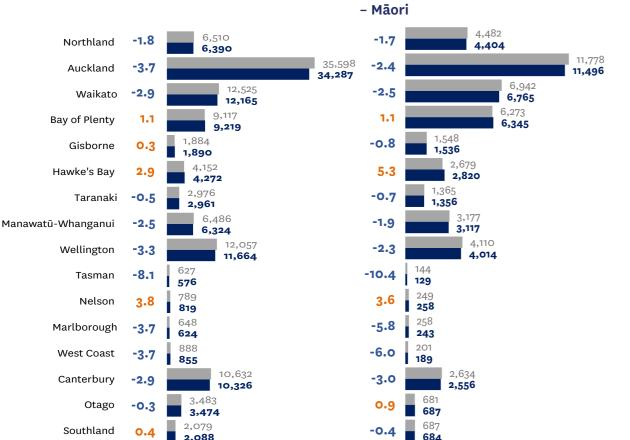


Figure 5. JS – WR by Regional Council - NZ European

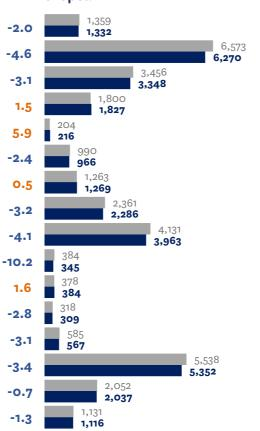
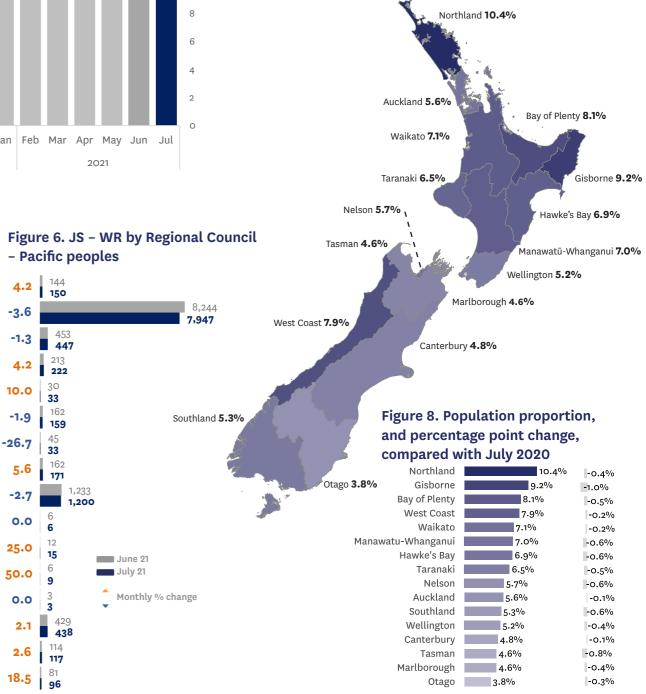


Figure 6. JS - WR by Regional Council - Pacific peoples





10,791 cancels into work

for all main benefits in July 2021, from 10,632 in June 2021.

7,539 cancels into work in July 2020.

① From 12 February 2021, the Ministry of Social Development is applying a range of new confidentiality procedures to public data releases. These procedures will continue to protect client information while making more data available. To find out how we have changed the way we work with client information visit:

https://www.msd.govt.nz/about-msd-and-our-work/tools/how-we-keep-data-private.html

① Unless otherwise noted, monthly numbers presented in this document are as at the end of the month and clients reported on are working age (i.e. aged 18-64).

Figure 7. Population proportion of 18-64 year olds receiving Jobseeker Support, by Regional Council

Jobseeker Support and Jobseeker Support - Work Ready

Figure 9. Jobseeker Support - Work Ready, by ethnicity

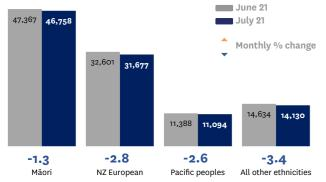


Figure 10. Jobseeker Support, by gender

(i) From 2 December 2019, a "Gender diverse" option was made available for our clients to choose from. We expect the numbers in this category to increase over time.

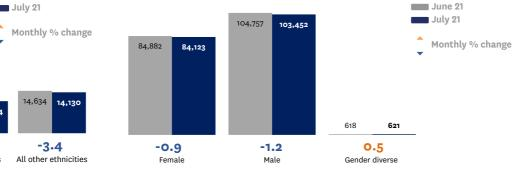
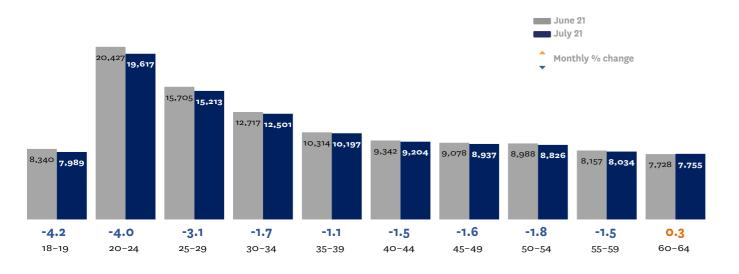
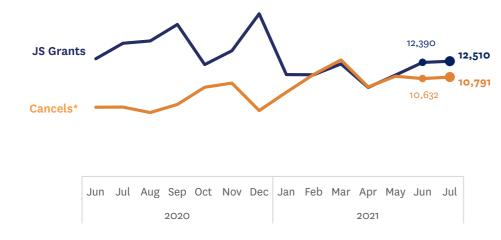


Figure 11. Jobseeker Support - Work Ready, by age groups



Grants and cancellations

Figure 12. Grants for Jobseeker Support, and cancellations due to obtaining work for all main benefits, timeseries



* This includes cancellations of any main benefit due to obtaining work.

Supplementary benefits and hardship assistance

① Supplementary benefits and hardship assistance numbers include all clients, not only working-age clients. Benefit Advances and Special Needs Grants (SNGs) are the sum of grants in the month. The sum of Special Needs Grants also includes Food SNGs.

Figure 13. Supplementary benefits

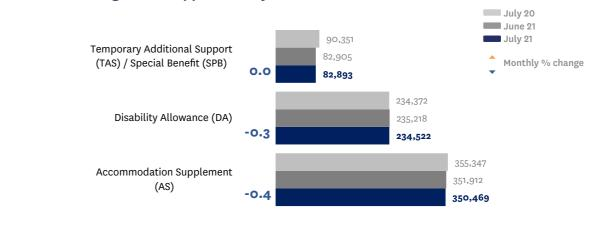


Figure 14. Hardship assistance



Figure 15. Special Needs Grants for food, by Regional Council

