Income Support | Monthly Benefits Update | December 2021

Main benefits population percentage

11.7%

of the estimated New Zealand working-age population received a main benefit as at December 2021.

Main benefits

recipients (Graph 1)

↑ **11,427** increase

when comparing December 2021 (368,172) with November 2021 (356,745).

Main benefits

cancels into work (Graph 5)

↓ **3,645** decrease

when comparing December 2021 (7,221) with November 2021 (10,866).

Jobseeker Support Work Ready recipients

(Graph 10)

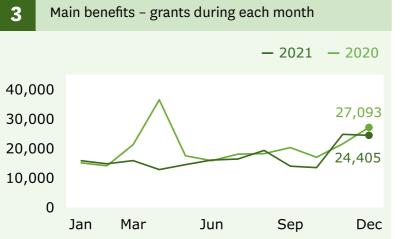
4,755 increase

when comparing December 2021 (106,362) with November 2021 (101,607).

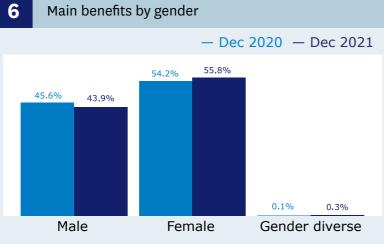
* Total response ethnicity means that if a person identifies with more than one ethnic group, they are counted in each applicable group. For more information please go to: www.msd.govt.nz/ about-msd-and-our-work/tools/how-we-reportethnicity.html

For the full set of data and supporting information please go to: www.msd.govt.nz/about-msdand-our-work/publications-resources/statistics/ monthly-reporting/









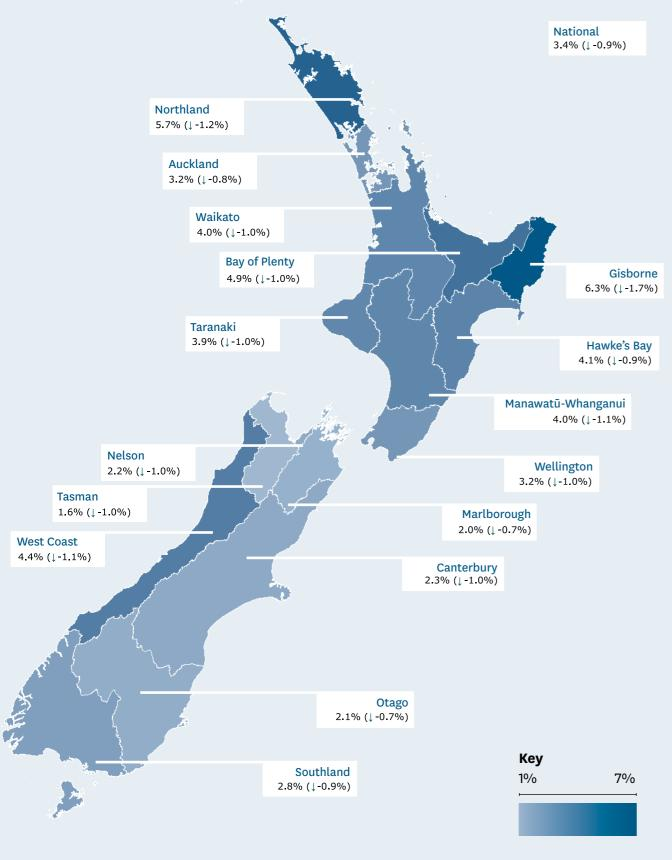


1 of 2

Jobseeker Support

9

Population proportion receiving Jobseeker Support - Work Ready and percentage point change, compared with the previous year, by Regional Council





Jan

Mar

Jun

Sep

Dec

		seeker Support – Health Condition or Disability umber of recipients								
				— 2021	- 2020	— 2019				
100,00	0					81,627 77,637		20,0		
75,00	0							15,0		
50,00	0							10,0		
25,00	0							5,0		
	0	Jan	Mar	Jun	Sep	Dec				
				00.1	0.00	200				

Sole Parent Support												
12 Sc	ole Parent Support – number of recipients											
			— 2021	- 2020	<u> </u>		80,					
100,000					73,263 67,563		60,					
75,000	_						40,					
50,000												
25,000							20,					
0	Jan	Mar	Jun	Sep	Dec							
0.0												

Hardship assistance

MINISTRY OF SOCIAL DEVELOPMENT

E MANATŪ WHAKAHIATO ORA