Emergency housing is short-term accommodation (usually in motels) for individuals who have an urgent need because they are unable to remain in their usual place of residence. It is funded through Special Needs Grants that clients apply for when they cannot access accommodation and we have explored all the other options available to them. Grants can cover between one and 21 nights of accommodation at a time.



Amount granted Oct 2022

\$27.7M

\$2.1M less than last month

Monthly Emergency
Housing Special
Needs Grants

8,949

1,227 fewer than last month

Households in emergency housing as at 31 October

3,621

135 fewer than last month

Adults in emergency housing as at 31 Oct

4,056

168 fewer than last month

► Children in emergency housing as at 31 Oct

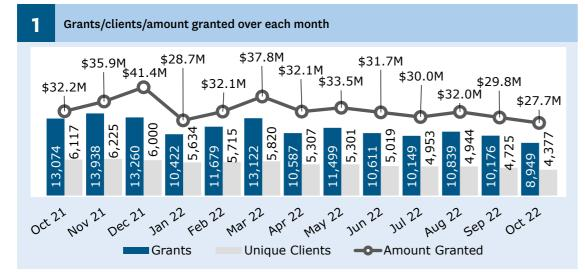
3,372

114 fewer than last month

Note: Households living in Contracted Emergency Housing (CEH) in Rotorua are not included in this reporting. The new model is being piloted in Rotorua. Reporting of the number of households in CEH is currently unavailable.

Random rounding has been applied to these figures. Figures in tables may not add up to the total due to random rounding.

Emergency housing – over the month and historic numbers







Commentary

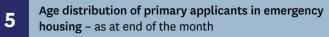
October saw a significant decrease in the number of Emergency Housing Special Needs Grants (EH-SNGs) issued during the month, with 1,227 (12%) fewer grants compared to September.

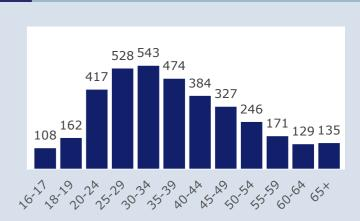
The number of households in emergency housing has continued to trend downwards for the seventh month in a row, with 135 (3.59%) fewer households at the end of October compared to the to the end of September.

The amount granted for EH-SNGs has decreased by \$2.1 million since the end of September.

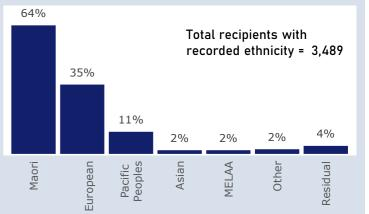
Emergency housing - at the end of the month

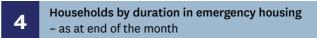


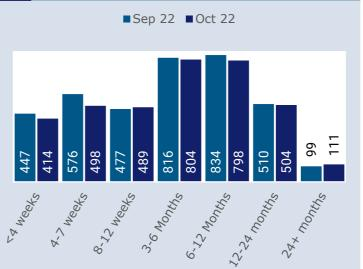




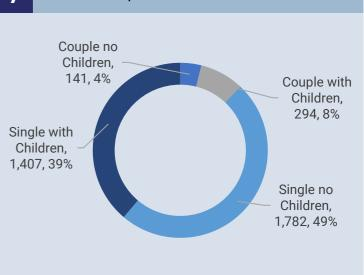








7 Household composition – as at end of the month



Public Housing Register | 31 Oct 2022 |

The Public Housing Register is a non-time bound list of all applicants eligible to be placed in public housing. Applicants complete a public housing assessment which determines eligibility and priority for public housing against an agreed set of criteria, which is then used to assist the public housing provider in matching to the most appropriate property.



Public Housing
Register as at 31 Oct

28,758

1,479 fewer than last month

► Housing Register

23,649

1,347 fewer than last month

Transfer Register*

5,106

132 fewer than last month

New applications that entered the Public Housing Register

1,509

96 fewer than last month

Housed in public housing

486

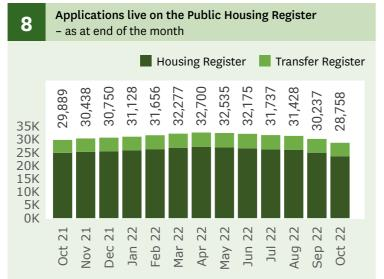
153 fewer than last month

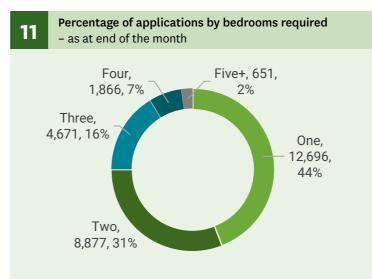
*People who already live in public housing, but have applied and are eligible to transfer to another property are placed on the Transfer Register.

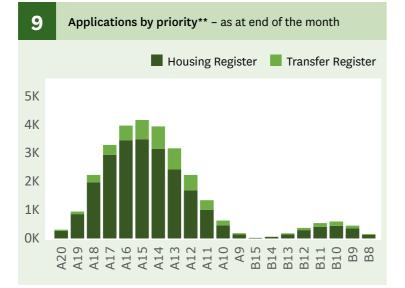
**Graph 9 – Info on the SAS criteria used to determine eligibility and priority can be found here: www.workandincome.govt.nz/ map/social-housing/assessmentof-eligibility/index.html

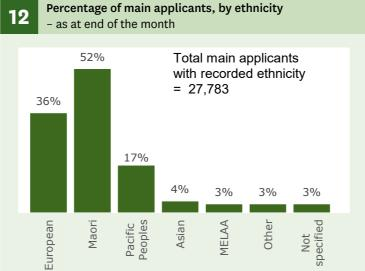
Random Rounding has been applied to these figures. Figures in tables may not add up to the total due to random rounding.

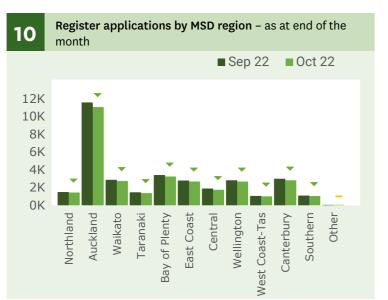
Public Housing Register numbers

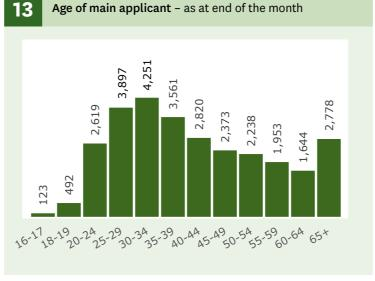




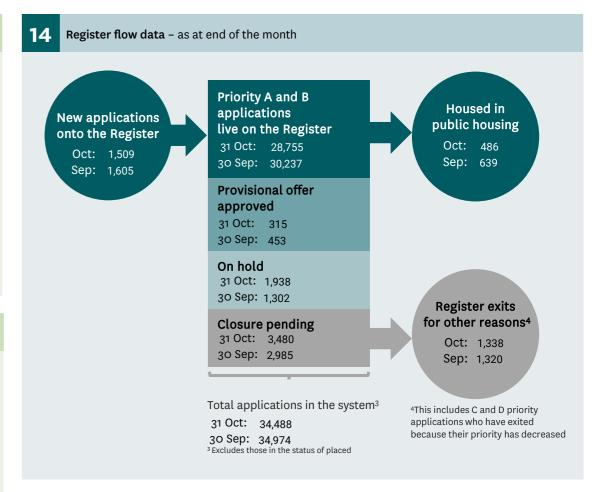








Public Housing Register flow



Commentary

There were 28,758 applications in the Public Housing Register as at the end of October 2022, a decrease of 1,479 (5%) compared to the end of September.

All regions had a decrease in applications in October.

System improvements are being undertaken to increase the capacity for register management.

These improvements have resulted in the completion of one years' worth of housing register conversations in 12 weeks and an increase of public housing applications with closure pending status. This trend is likely to continue over the next few months as improvements are completed.

'MSD reports total response ethnicity. This means if a person identifies with more than one ethnic group, they are counted in each applicable group and the sum of responses for all ethnic groups may exceed 100%. For more information www.msd.govt.nz/about-msd-and-our-work/tools/how-we-report-ethnicity.html. Note, MELAA refers to Middle Eastern, Latin American, and African.