Monthly Benefits Update – November 2020

New Zealand Government

West Coast 8.4%

Southland 5.6%

Otago **4.2**%



Unless otherwise noted, monthly numbers presented in this

cument are as at the end of the month and clients reported

4,826 increase

in the number of main benefit recipients, when comparing November (374,686) with October 2020 (369,860).

71,096 was the yearly increase (303,590).

740 increase

in the number of Jobseeker Support recipients, when comparing November (204,111) with October 2020 (203,371).

62,314 was the yearly increase (141,797).

11.9 percent

of the estimated New Zealand working-age population received a main benefit as at November 2020.

6.5 percent received Jobseeker Support.

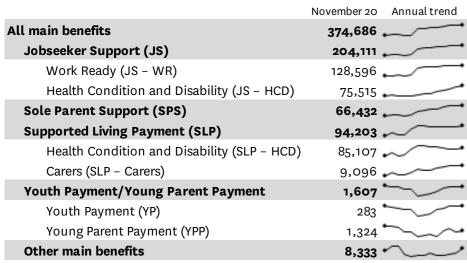
463 increase

in the number of benefit cancellations due to **obtaining work**, when comparing November (10,147) with October 2020 (9,684).

on are working age (i.e. aged 18-64).

2,992 was the yearly increase (7,225).

Figure 1. Main benefit categories and sub-categories





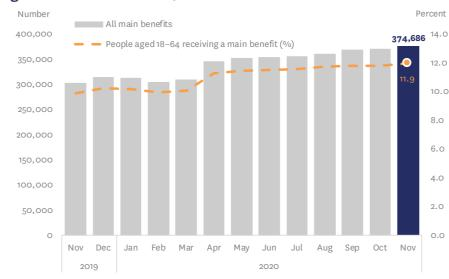
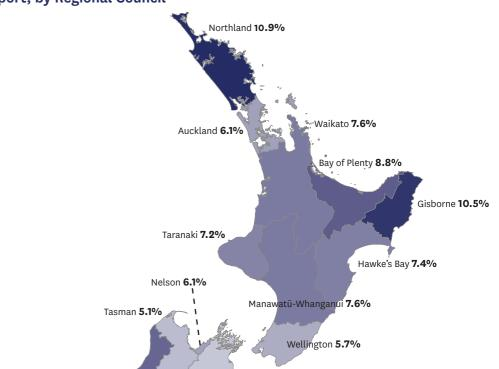


Figure 3. Population proportion of 18-64 year olds receiving Jobseeker Support, by Regional Council



Marlborough 4.7%

Supplementary benefits and hardship assistance

① Supplementary benefits and hardship assistance numbers include all clients, not only working-age clients. Benefit Advances and Special Needs Grants (SNGs) are the sum of grants in the month. The sum of Special Needs Grants also includes Food SNGs.

Figure 4. Supplementary benefits

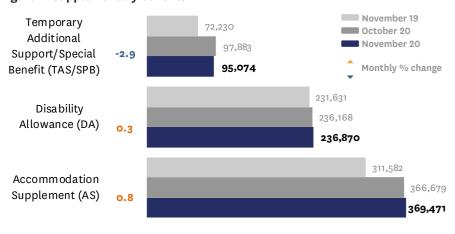
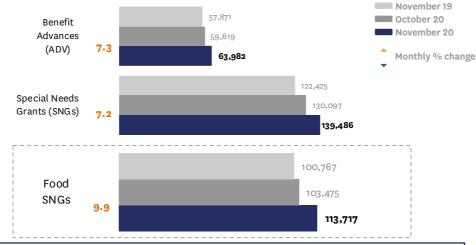


Figure 5. Hardship assistance



Population proportion, and percentage point change, compared with November 2019

Otago

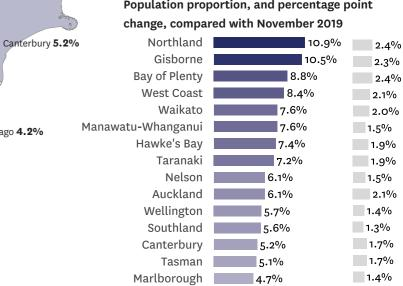
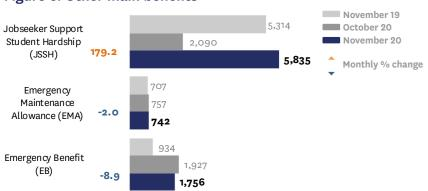


Figure 6. Other main benefits



obtaining work for all main benefits, timeseries 32,024 JS Grants Cancels Nov Dec Jan Feb Mar Apr May Jun Jul Aug Sep Oct Nov

Figure 7. Grants for Jobseeker Support, and cancellations due to

1.2%

^{*} These include cancellations of any main benefit due to obtaining work

Jobseeker Support - Work Ready, by Regional Council and ethnicity

11

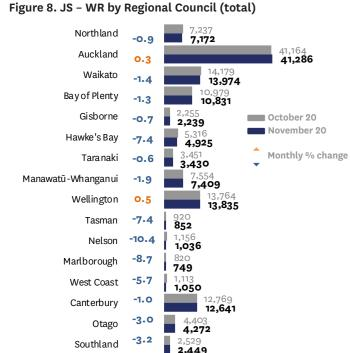


Figure 9. JS - WR by Regional Council - Māori

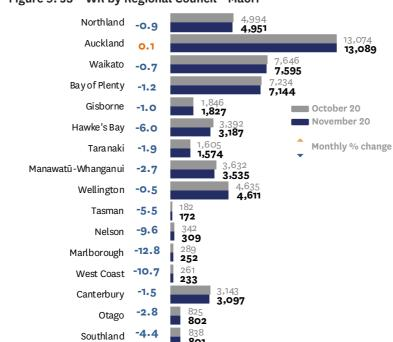


Figure 10. JS - WR by Regional Council - NZ European

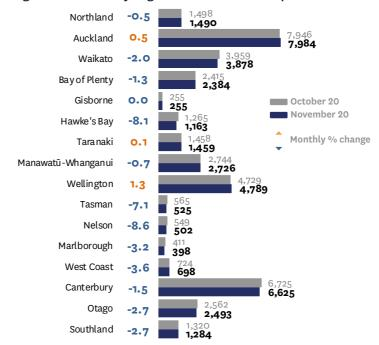


Figure 11. JS - WR by Regional Council - Pacific peoples

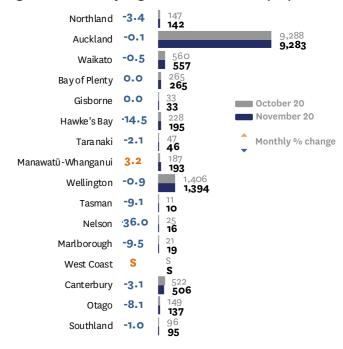
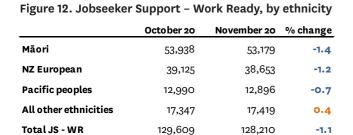


Figure 13. Jobseeker Support - Work Ready, by age groups



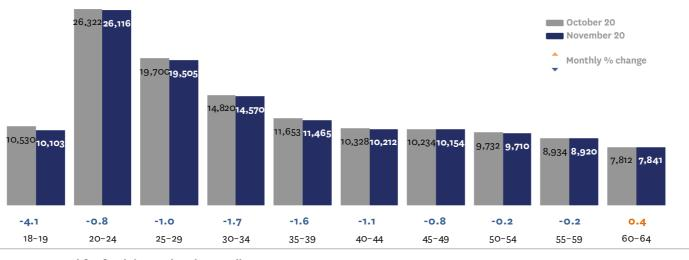


Figure 14. Jobseeker Support, by gender

Trom 2 December 2019, a "Gender diverse" option was made available for our clients to choose from. We expect the numbers in this category to increase over time.

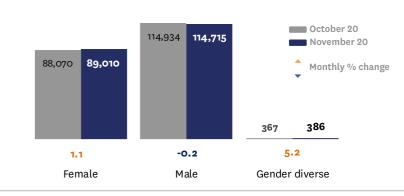


Figure 15. Special Needs Grants granted for food, by Regional Council

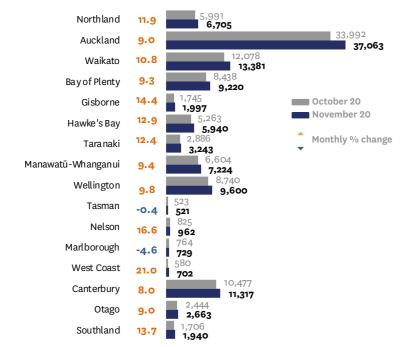
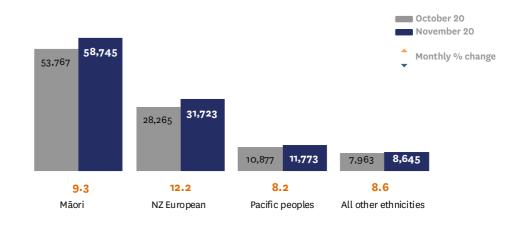
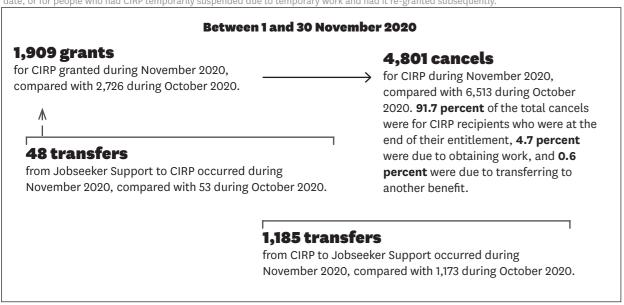
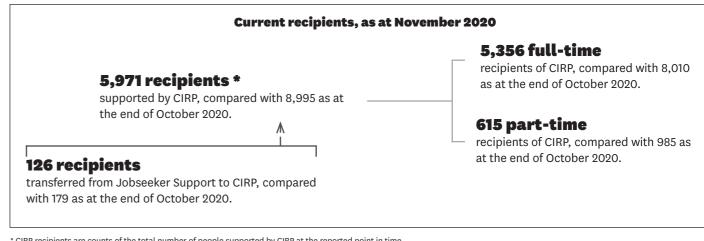


Figure 16. Special Needs Grants granted for food, by ethnicity



① COVID-19 Income Relief Payment helps people who lost their job between 1 March and 30 October 2020. The final application date was Friday 13 November 2020, although there will continue to be backdated grants granted for those who applied before the cut-off date, or for people who had CIRP temporarily suspended due to temporary work and had it re-granted subsequently.





^{*} CIRP recipients are counts of the total number of people supported by CIRP at the reported point in time.

Figure 17. CIRP recipients, by gender

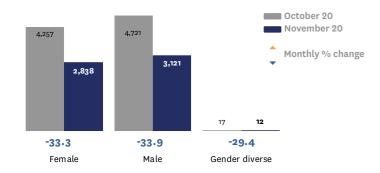


Figure 18. CIRP recipients, by ethnicity

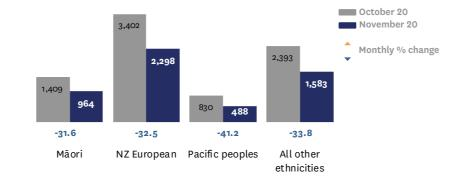


Figure 19. CIRP recipients, by relationship status

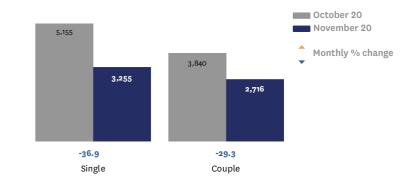


Figure 20. CIRP recipients, by Regional Council

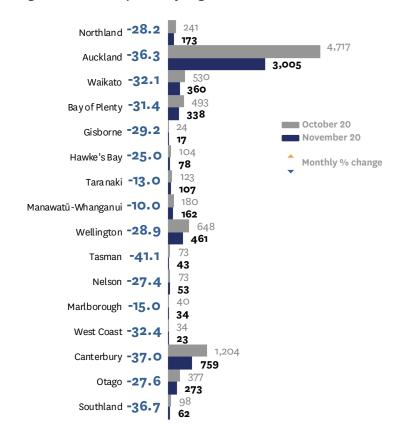


Figure 21. CIRP recipients, by age groups

