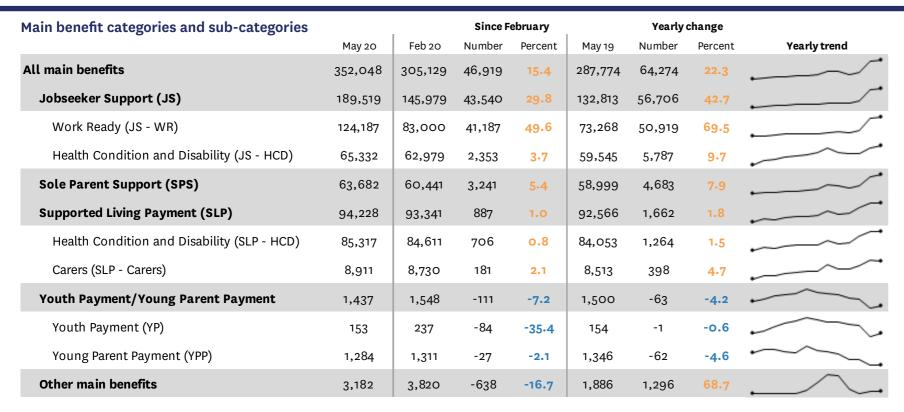
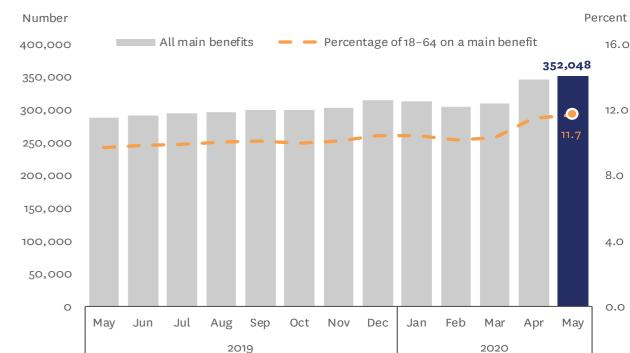
Monthly Benefits Update - May 2020

(i) Unless otherwise noted, monthly numbers presented in this nent are as at the end of the month and clients reported on are working age (i.e. 18–64 years).

Main benefits, timeseries







Supplementary benefits and hardship assistance

① Supplementary benefits and hardship assistance numbers include all clients of the assistance shown, not only working-age clients. Benefit Advances and Special Needs Grants (SNGs) are the sum of grants in the month. The sum of Special Needs Grants also includes Food SNGs.

Supplementary benefits

Hardship assistance

Be nefit Advances

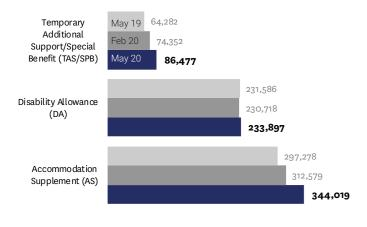
(ADV)

Special Needs Grants

(SNGs)

Food SNGs

May 19



57,479

79,403

90,964

114,898





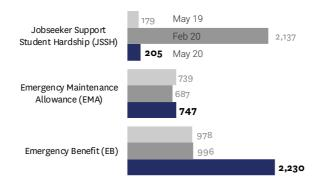
Food SNGs change (%)

Since February

99.0

73.7


Other main benefits

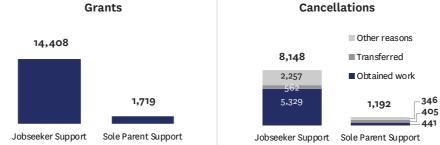


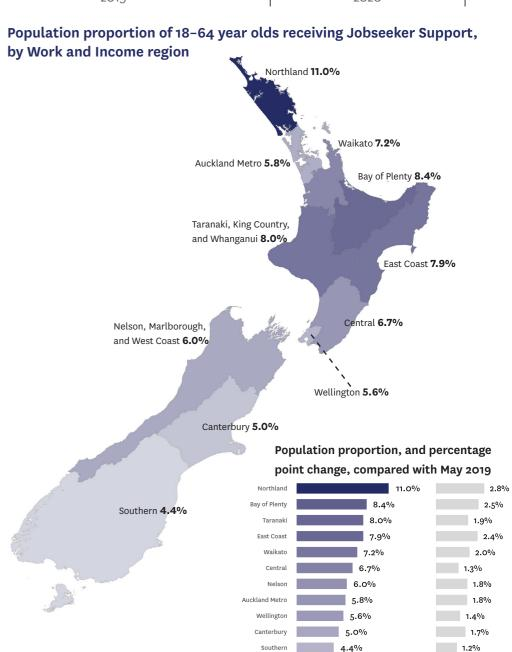








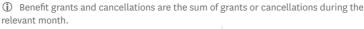






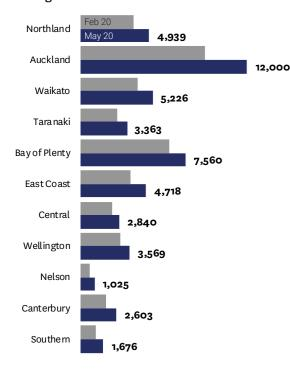
Jobseeker Support, by age group

18-24

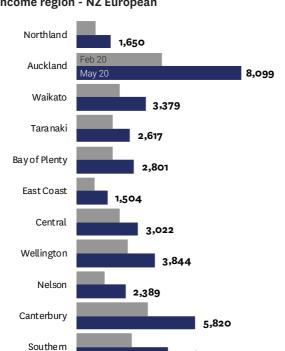


Other data cuts

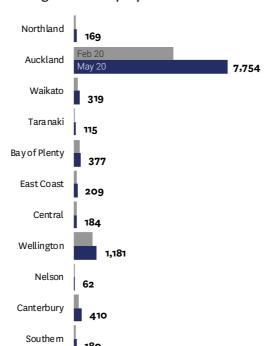
Jobseeker Support - Work Ready, by Work and Income region - Māori



Jobseeker Support - Work Ready, by Work and Income region - NZ European



Jobseeker Support – Work Ready, by Work and Income region - Pacific peoples



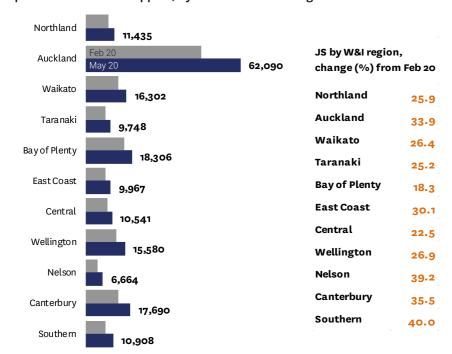
JS - WR by W&I region and by ethnicity, change (%) from Feb 20

	Māori	NZ European	Pacific peoples
Northland	28.3	78.8	37.4
Auckland	33.6	93.7	55.0
Waikato	27.1	60.8	32.4
Taranaki	27.1	46.7	36.9
Bay of Plenty	18.1	57.3	28.7
East Coast	31.6	68.6	34.8
Central	24.9	43.9	17.9
Wellington	23.2	52.5	24.7
Nelson	50.1	73.9	106.7
Canterbury	39.6	66.6	54.1
Southern	53.3	63.7	57.9

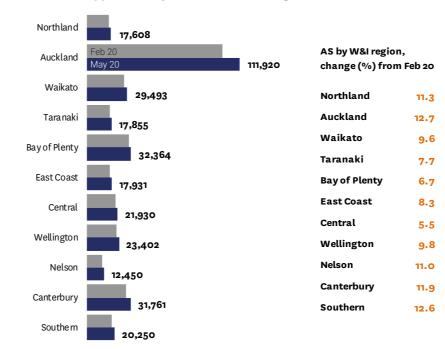
Jobseeker Support - Work Ready, by ethnicity

Jobsecker Support	work neady, by culling					
	Feb 20	May 20	% change			
Māori	38,448	49,604	29.0			
NZ European	23,918	39,656	65.8			
Pacific peoples	7,423	10,986	48.0			
All other ethnicities	9,640	16,537	71.5			
Total JS - WR	83,000	124,187	49.6			

Recipients of Jobseeker Support, by Work and Income region

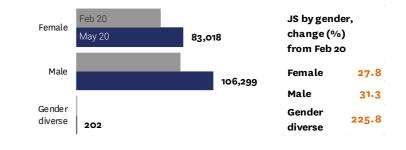


Accommodation Supplement, by Work and Income region

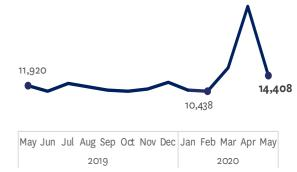


Jobseeker Support, by gender

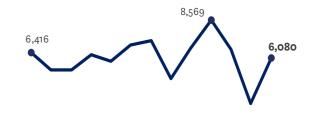
① From 2 December 2019, a "Gender diverse" option was made available for our clients to choose from. We expect the numbers in this category to increase over time.



Benefit grants granted for Jobseeker Support, timeseries

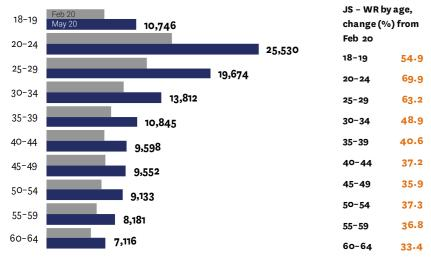


Benefit cancellations due to obtaining work, timeseries



May Jun	Jul	Aug	Sep	Oct	Nov	Dec	Jan	Feb	Mar	Apr	Мау
2019								2020)		

Age breakdown, Jobseeker Support - Work Ready



Special Needs Grants granted for food, by ethnicity

