Income Support and Wage Subsidy Weekly Update

Week ending 12 June 2020

454 decrease

in the number of working-age recipients of a main benefit, when comparing 12 June 2020 (352,834) with 5 June 2020 (353,288).

362 increase

in the number of Special Needs Grants granted during the week ending 12 June 2020 (36,002), when compared with the week ending 5 June 2020 (35,640).

2. Number of Jobseeker Support recipients

2020 —

2019 - -

45,0

131,490

20-Mar

11.7 percent

190,059

134.441

12-Jun

0-0

133,446

190,607

of the estimated New Zealand working-age population received a main benefit as at 12 June 2020 (10.4 percent as at 3 January 2020).

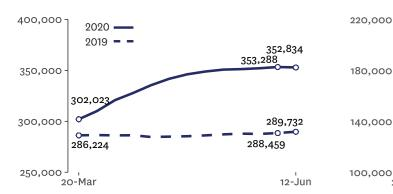
6.3 percent

of the estimated New Zealand working-age population received Jobseeker Support (JS) as at 12 June 2020 (4.9 percent as at 3 January 2020).

Main benefits

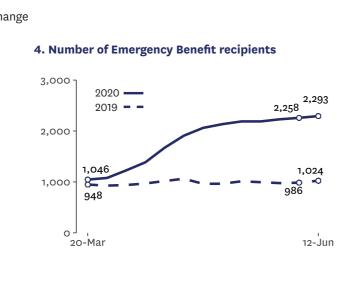
Main benefit numbers are working-age, or those aged 18-64 years. Main benefit numbers are affected by recipients transferred to CIRP.

1. Number of main benefit recipients



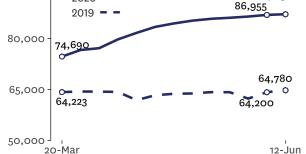
3. Percentage of the estimated New Zealand population aged 15-64 receiving Jobseeker Support, by Regional Council, compared with the start of the year

Percentage point change Percentage of the population Northland 10.3% 2.0% Gisborne 1.2% 9.5% Bay of Plenty 7.9% 1.4% West Coast 7.6% 1.4% Manawatu-Whanganui 7.2% 1.2% Hawkes Bav 6.8% 1.3% Waikato 6.7% 1.5% 6.6% Tasman 2.1% Taranaki 6.5% 1.2% Auckland 5.6% 1.5% Wellington 5.4% 1.1% Marlborough 5.0% 1.6% Southland 4.9% 0.8% Canterbury 4.8% 1.2% Nelson 4.5% 1.0% Otago 3.6% 0.9%

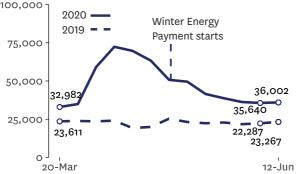


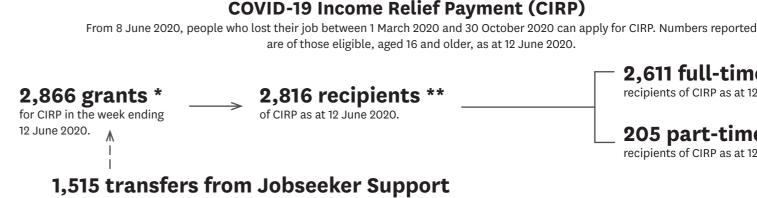
Supplementary assistance and hardship assistance

5. Number of Temporary Additional Support and **Special Benefit recipients** 95,000 87,158 2020 —



6. Number of Special Needs Grants granted during each week 100,000





to CIRP in the week ending 12 June 2020.

The number of grants for CIRP exceed the number of recipients actively receiving CIRP because of the nature of MSD's administrative data. Some grants may be suspended awaiting further information, cancelled if the grant was applied incorrectly, or the recipient may have gained employment.

** CIRP recipients are counts of the total number of people supported by CIRP.

Payments \$11.2 billions paid out to approved Wage Subsidy and Leave Scheme applications up to the week ending 12 June 2020.

1,677,448 jobs

associated with a paid application, up to the week ending 12 June 2020.

Wage Subsidy and Leave Scheme 7. Number of applications received and approved Refunds 1,000,000 639,455 750,000 \$158.2 millions 500,000 488,938 250,000 is the value of refunds received as at 12 June Received 0 2020, an increase of \$12.7 million when compared 20-Mar Approved -12-Jun with the week ending 5 June 2020. 8. Number of applications closed and declined 5,134 refunds 100,000 77,820 75,000 received as at 12 June 2020, an increase of 722 62,165 50,000 when compared with the week ending 5 June 25,000 2020. Closed 0 . 12-Jun





Receipt of main benefits or supplementary assistance are counts of the number of people who are in primary receipt.

Hardship grants are counts of grants, rather than clients. A client can receive multiple grants.

Special Needs Grants (SNGs) are the sum of grants during each week. SNGs also include SNGs for food.

Wage Subsidy and Leave Payment data are cumulative data, and sums data from the start of the Wage Subsidy (week ending 20 March 2020) and of the Leave Payment (week ending 1 May 2020). The numbers currently reported for the Wage Subsidy and Leave Payment Scheme are a count of jobs, rather than of people associated with paid applications.

Total refunds received will not equal the number of businesses who have made refunds, as some businesses may make multiple refunds.

For population proportions, the estimated resident New Zealand population aged 18-64 years is used as at the nearest June each year. Current estimates as at June 2019 are used in this document.

There may be variations when comparing quarterly and monthly data, to weekly data reported by MSD. This is due to the business rules used allowing for processing time for payments, when there are public holidays the processing time may need to be advanced Thursday or Wednesday. If public holidays land on the following Monday or the Friday, the monthly and quarterly data will have a different extract date from the weekly data which is always extracted on Fridays. Comparisons should be done with caution.



MINISTRY OF SOCIAL DEVELOPMENT TE MANATŪ WHAKAHIATO ORA

2,816 recipients

of the COVID-19 Income Relief Payment, as at 12 June 2020, of which 2,611 received the full-time payment, and 205 received the part-time payment.

2.611 full-time

recipients of CIRP as at 12 June 2020.

205 part-time

recipients of CIRP as at 12 June 2020.