Income Support and Wage Subsidy Weekly Update

Week ending 31 July 2020

MINISTRY OF SOCIAL DEVELOPMENT TE MANATŪ WHAKAHIATO ORA

An increase of 6 people

in the number of working-age recipients of a main benefit, when comparing 31 July 2020 (355,648) with 24 July 2020 (355,642).

380 increase

in the number of Special Needs Grants granted during the week ending 31 July 2020 (36,177), when compared with the week ending 24 July 2020 (35,797).

11.8 percent

of the estimated New Zealand working-age population received a main benefit as at 31 July 2020.

6.4 percent received Jobseeker Support.

13,987 increase

in the total number of jobs associated with a paid application under the Wage Subsidy Extension, when comparing 31 July 2020 (466,412) with 24 July 2020 (452,425).

934 increase

Current recipients, as at 31 July 2020

or 13.8 percent transferred from Jobseeker Support to CIRP.

in the number of COVID-19 Income Relief Payment recipients, when comparing 31 July 2020 (20,957) with 24 July 2020 (20,023).

- 18,863 full-time

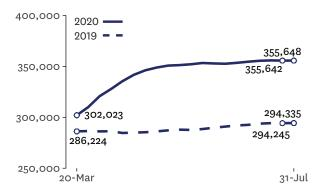
2,094 part-time

recipients of CIRP.

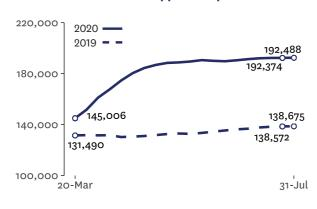
Main benefits

Main benefit numbers are working-age (those aged 18–64 years). Main benefit numbers are affected by those recipients transferred to CIRP.

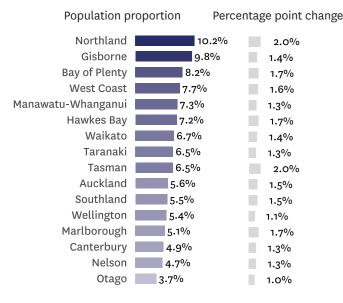
1. Number of main benefit recipients



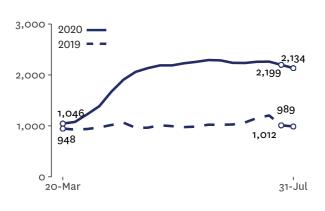
2. Number of Jobseeker Support recipients



3. Percentage of the estimated New Zealand population aged 15–64 receiving Jobseeker Support, by Regional Council, compared with the start of the year

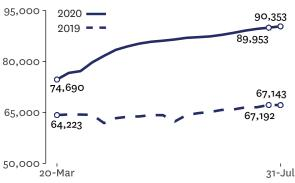


4. Number of Emergency Benefit recipients

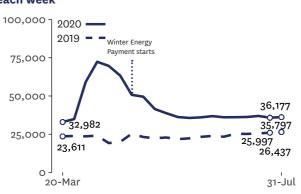


Supplementary assistance and hardship assistance

5. Number of Temporary Additional Support and Special Benefit recipients



6. Number of Special Needs Grants granted during each week



COVID-19 Income Relief Payment (CIRP)

People who lose their job between 1 March and 30 October 2020 can apply for CIRP from 8 June until 13 November 2020. Numbers reported are of those eligible, aged 16 and older.

20,957 recipients

2,886 recipients

Between 8 June and 31 July 2020

23,514 grants

granted for CIRP. Of those, 1,512 were during the week ending 31 July 2020.

Between 8 June and 31 July 2020

3,360 transfers***

from Jobseeker Support to CIRP occurred. Of those, 49 were during the week ending 31 July 2020.

- * CIRP grants can be subsequently suspended or cancelled if the recipient gains employment or a grant was applied incorrectly. This means total grants over time will not add up to the number of CIRP recipients.
- $\ensuremath{^{**}}$ CIRP recipients are counts of the total number of people receiving CIRP.
- *** Transfers to CIRP from Jobseeker Support are counts of people granted CIRP, who were recently in receipt (or the partner of a primary recipient) of Jobseeker Support, either point-in-time or cumulative

Wage Subsidy and Leave Payment Scheme

Payments

\$2.0 billion

paid out to approved applications under the Wage Subsidy Extension between 10 June 2020 and 31 July 2020. A total of \$13.1 billion have been paid under the Wage Subsidy Scheme up to the week ending 31 July 2020.

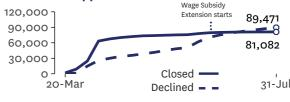
466,412 jobs

associated with a paid application under the Wage Subsidy Extension between 10 June 2020 and 31 July 2020. A total of 1,729,820 jobs have been supported by the Wage Subsidy Scheme up to the week ending 31 July 2020.

7. Number of applications received and approved



8. Number of applications closed and declined



Refunds

\$354.3 million

is the total value of refunds received up to the 31 July 2020, an increase of \$9.4 million when compared with the week ending 24 July 2020.

11,670 refunds

received in total up to the 31 July 2020, an increase of 434 when compared with the week ending 24 July 2020.

Receipt of main benefits or supplementary assistance are counts of the number of people who are in primary receipt only.

Hardship grants are counts of grants, rather than clients. A client can receive multiple grants. Special Needs Grants (SNGs) are the sum of grants during each week. SNGs also include SNGs for food.

Wage Subsidy and Leave Payment data are cumulative, and sums data from the start of the Wage Subsidy (week ending 20 March 2020), the Leave Payment (week ending 1 May 2020), and the Wage Subsidy Extension (week ending 12 June 2020). The numbers currently reported for the Wage Subsidy and Leave Payment Scheme are a count of jobs, rather than of people associated with paid applications.

Total refunds received will not equal the number of businesses who have made refunds, as some businesses may make multiple refunds.

For **population proportions**, the estimated New Zealand population is used as at the nearest June each year, unless otherwise stated. Current estimates as at June 2019 are used in this document.

There may be **variations when comparing quarterly and monthly**, **to weekly data** reported by MSD. This is due to the different business rules used, allowing for processing time for payments. During public holidays, the processing time may need to be advanced to the Thursday or the Wednesday. If a public holiday lands on the following Monday or the Friday, the monthly and quarterly data will have a different extract date from the weekly data, which is always extracted on Fridays. Caution should be exercised when comparing data between weekly, monthly, and quarterly data releases.